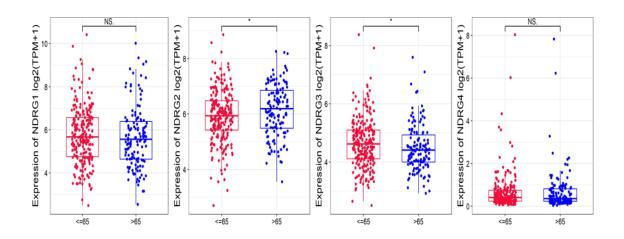


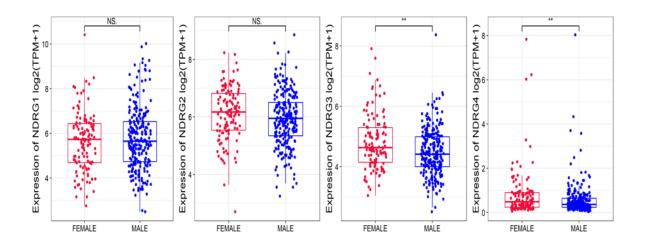
Supplementary Figure 1 Expression of NDRG family genes in various types of cancer among the TCGA databases. A: NDRG1 expression in various types of cancer of TCGA cohort; B: NDRG2 expression in various types of cancer of TCGA cohort; C: NDRG3

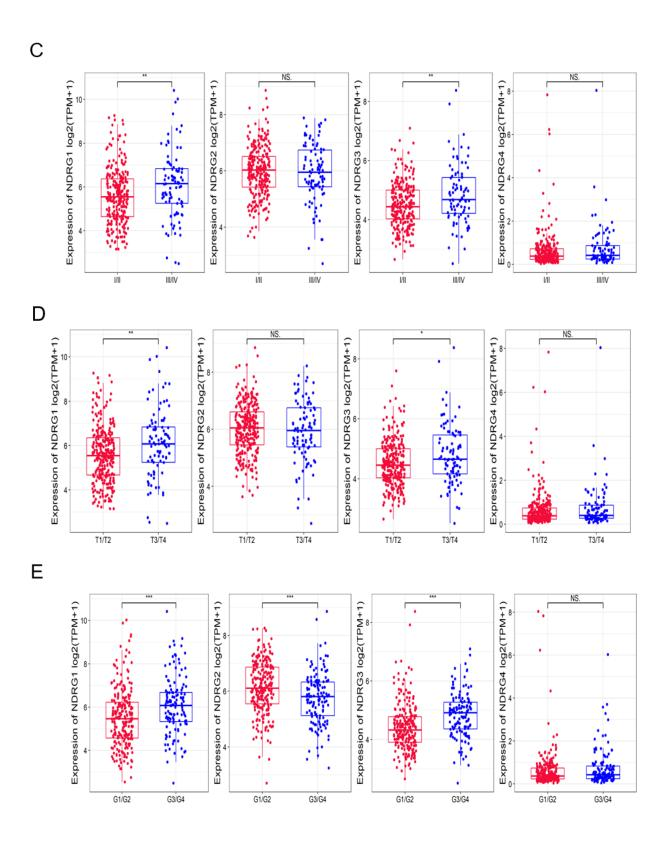
expression in various types of cancer of TCGA cohort; D: NDRG4 expression in various types of cancer of TCGA cohort.

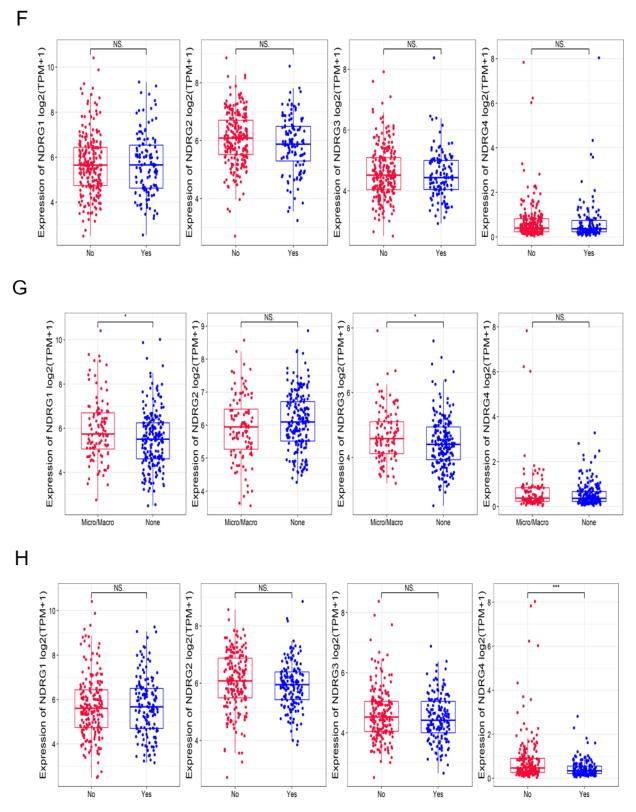
Α



В







Supplementary Figure 2 Clinical pathological analysis of NDRG family genes in the TCGA-LIHC dataset. A: NDRG1-4 expressions among different age groups; B: NDRG1-

4 expressions among different gender groups; C: NDRG1-4 expressions among different AJCC stage groups; D: NDRG1-4 expressions among different T stage groups; E: NDRG1-4 expressions among different grade groups; F: NDRG1-4 expressions among different N stage groups; G: NDRG1-4 expressions among different vascular invasion er groups; H: NDRG1-4 expressions among different HBV virus infection groups. *P < 0.05, **P < 0.01, NS: Not significant.