WJ7

World Journal of Transplantation

Submit a Manuscript: https://www.f6publishing.com

World J Transplant 2023 December 18; 13(6): 357-367

DOI: 10.5500/wjt.v13.i6.357

Observational Study

ISSN 2220-3230 (online)

ORIGINAL ARTICLE

Outcomes of early hospital readmission after kidney transplantation: Perspectives from a Canadian transplant centre

Olusegun Famure, Esther D. Kim, Yanhong Li, Johnny W. Huang, Roman Zyla, Magdalene Au, Pei Xuan Chen, Heebah Sultan, Monika Ashwin, Michelle Minkovich, S Joseph Kim

Specialty type: Transplantation

Provenance and peer review:

Unsolicited article; Externally peer reviewed.

Peer-review model: Single blind

Peer-review report's scientific quality classification

Grade A (Excellent): 0 Grade B (Very good): 0 Grade C (Good): C Grade D (Fair): 0 Grade E (Poor): 0

P-Reviewer: Cabezuelo AS, Spain

Received: August 25, 2023 Peer-review started: August 25, 2023 First decision: September 14, 2023 Revised: October 14, 2023 Accepted: November 28, 2023 Article in press: November 28, 2023 Published online: December 18, 2023



Olusegun Famure, Esther D. Kim, Yanhong Li, Johnny W. Huang, Roman Zyla, Magdalene Au, Pei Xuan Chen, Heebah Sultan, Monika Ashwin, S Joseph Kim, Department of Nephrology, Kidney Transplant, Toronto General Hospital, Toronto M5G 2N2, Ontario, Canada

Michelle Minkovich, Department of Kidney Transplant, Toronto General Hospital, Toronto M5G 2N2, Ontario, Canada

Corresponding author: S Joseph Kim, MD, PhD, Associate Professor, Department of Nephrology, Kidney Transplant, Toronto General Hospital, 585 University Avenue, Toronto M5G 2N2, Ontario, Canada. joseph.kim@uhn.ca

Abstract

BACKGROUND

Early hospital readmissions (EHRs) after kidney transplantation range in incidence from 18%-47% and are important and substantial healthcare quality indicators. EHR can adversely impact clinical outcomes such as graft function and patient mortality as well as healthcare costs. EHRs have been extensively studied in American healthcare systems, but these associations have not been explored within a Canadian setting. Due to significant differences in the delivery of healthcare and patient outcomes, results from American studies cannot be readily applicable to Canadian populations. A better understanding of EHR can facilitate improved discharge planning and long-term outpatient management post kidney transplant.

AIM

To explore the burden of EHR on kidney transplant recipients (KTRs) and the Canadian healthcare system in a large transplant centre.

METHODS

This single centre cohort study included 1564 KTRs recruited from January 1, 2009 to December 31, 2017, with a 1-year follow-up. We defined EHR as hospitalizations within 30 d or 90 d of transplant discharge, excluding elective procedures. Multivariable Cox and linear regression models were used to examine EHR, late hospital readmissions (defined as hospitalizations within 31-365 d for 30-d EHR and within 91-365 d for 90-d EHR), and outcomes including graft function and patient mortality.



RESULTS

In this study, 307 (22.4%) and 394 (29.6%) KTRs had 30-d and 90-d EHRs, respectively. Factors such as having previous cases of rejection, being transplanted in more recent years, having a longer duration of dialysis pretransplant, and having an expanded criteria donor were associated with EHR post-transplant. The cumulative probability of death censored graft failure, as well as total graft failure, was higher among the 90-d EHR group as compared to patients with no EHR. While multivariable models found no significant association between EHR and patient mortality, patients with EHR were at an increased risk of late hospital readmissions, poorer kidney function throughout the 1st year post-transplant, and higher hospital-based care costs within the 1st year of follow-up.

CONCLUSION

EHRs are associated with suboptimal outcomes after kidney transplant and increased financial burden on the healthcare system. The results warrant the need for effective strategies to reduce post-transplant EHR.

Key Words: Kidney; Transplantation; Early hospital readmissions; Incidence and trends; Post-transplant outcomes

©The Author(s) 2023. Published by Baishideng Publishing Group Inc. All rights reserved.

Core Tip: Early hospital readmissions post-transplant are associated with suboptimal patient outcomes and increased financial burden on the healthcare system. The 90-d window for defining early hospital readmissions, in addition to the frequently used 30-d period, provides a novel opportunity to evaluate the risks for kidney transplant recipients.

Citation: Famure O, Kim ED, Li Y, Huang JW, Zyla R, Au M, Chen PX, Sultan H, Ashwin M, Minkovich M, Kim SJ. Outcomes of early hospital readmission after kidney transplantation: Perspectives from a Canadian transplant centre. *World J Transplant* 2023; 13(6): 357-367

URL: https://www.wjgnet.com/2220-3230/full/v13/i6/357.htm **DOI:** https://dx.doi.org/10.5500/wjt.v13.i6.357

INTRODUCTION

Kidney transplantation is widely accepted as the best treatment option for the majority of patients with end-stage renal disease[1]; however, it carries a risk of complications and subsequent hospital readmissions in the post-transplant period [2]. Early hospital readmissions (EHRs), commonly defined as any new hospitalization occurring within 30 d after initial transplant discharge, is an indicator of healthcare quality and an important outcome measure after transplantation[2,3]. In the United States, approximately 30% of kidney transplant recipients (KTRs) have EHR, with rates ranging from 18% to 47% between transplant centres[4,5]. More recently, a single-centre Brazilian study reported an EHR incidence of 27% among 1175 KTRs from 2011 to 2012[3], while a population-based Canadian study reported a cumulative EHR incidence of 21% among 5437 KTRs from 2002 to 2014[2].

The relatively high incidence of post-transplant EHR is concerning since EHRs have been associated with a severe reduction in health status and substantial healthcare costs. Several kidney transplant studies observed an increased risk of graft failure, patient mortality, and suboptimal graft function with EHR[6-10]. EHRs were also associated with more late hospital readmissions (LHRs), defined as subsequent readmissions within the 1st year of transplantation after the EHR time frame. Furthermore, EHRs had a mean cost of approximately 10000 USD per KTR, which can create a significant burden on healthcare delivery systems[2].

Factors that interfere with post-transplant recovery and increase the risk of EHR include patient demographics (*e.g.*, older age, African American race), pre-existing comorbidities (*e.g.*, obesity, diabetes, heart disease, chronic obstructive pulmonary disease), transplant characteristics (*e.g.*, expanded criteria donor transplants, lack of induction therapy, longer initial hospital stay, surgical complications), and frailty, a measure of physiologic reserve in aging populations[7,8,11-13]. Alternatively, EHR could potentially reflect deficits in discharge planning and outpatient management, calling for improvements in transplant care practices[8].

While EHRs have been studied extensively in American transplant settings, there is a paucity of EHR data collected in Canadian transplant populations. One Canadian study recently examined secular trends in post-transplant EHR incidence; however, it did not report on the impact of these findings on patients and healthcare delivery systems[2]. Due to significant differences in the delivery of healthcare services and patient outcomes between American and Canadian transplant centres[2], results from American studies cannot be readily extrapolated to Canadian populations[2].

The objectives of our study were to examine the impact of EHR on graft outcomes, patient mortality, LHR, and hospital costs in a Canadian transplant setting. We also considered how the impact on outcomes would change with an expanded EHR definition that included hospitalizations within 90-d of transplant discharge. With this information, we hoped to generate knowledge that may be useful in developing strategies to reduce post-transplant EHR.

Raishidena® WJT | https://www.wjgnet.com

MATERIALS AND METHODS

Design and setting

We conducted a single-centre observational cohort study at the University Health Network (UHN) in Toronto, Ontario. Approval was obtained from the institutional Research Ethics Board.

Population and sample

We included all adult (age \geq 18 years) KTRs who received a kidney transplant from January 1, 2009 to December 31, 2017 (with follow-up until December 31, 2018) at the Toronto General Hospital, UHN. KTRs were excluded if they: (1) Were multiorgan transplant recipients; (2) Were transplanted at another transplant facility; (3) Experienced primary graft nonfunction; or (4) Experienced graft loss, death, or had their last follow-up before the study origin (*i.e.* 30 d after discharge from their transplant hospitalization).

Data collection

Patient data was obtained from electronic hospital health records in the Organ Transplant Tracking Record and subsequently stored in the in-centre research database, the Comprehensive Renal Transplant Information System (CoReTRIS)[14]. CoReTRIS consists of recipient, donor, transplant, treatment, and follow-up data for all KTRs at UHN since January 2000 and has been audited for completeness and accuracy. All participants provided informed written consent for their health record information to be stored, collected, and used in CoReTRIS.

Exposure and outcome classification and assessment

The main exposure of interest was EHR, defined as any hospitalization occurring within 30 d after discharge from the transplant hospitalization. We also examined an extended window of 90 d after discharge. The hospitalization must have been documented, either as an electronic summary in the Organ Transplant Tracking Record or as a paper discharge summary faxed from a non-UHN hospital. Hospitalization data was captured by a team of research assistants using a systematic review of medical records. Any discrepancies during data collection were later validated and resolved by a trained clinician.

The primary clinical outcome of interest was the composite of graft failure or death with graft function. Graft failure and death with graft function were also examined separately as our secondary outcomes. The time of origin for the analyses was defined as either 30 d or 90 d after transplant discharge. Therefore, we excluded KTRs who experienced death or graft failure or were lost to follow-up prior to this time. Other clinical outcomes included: (1) Graft function, which was measured using estimated glomerular filtration rate, calculated using the Chronic Kidney Disease Epidemiology Collaboration equation, at 6-mo and 1-year post-transplant; and (2) LHR, defined as any hospitalization occurring between 31 and 365 d for 30-d EHR or 91 to 365 d for 90-d EHR. The financial outcome of interest was the average cost of hospital-based care (inpatient and outpatient) per KTR over the 1st year of follow-up. This included all billed patient expenditures at each department of all hospitals that are part of UHN. Inpatient and outpatient cost data were provided by the UHN Accounting Centre and evaluated using a single-centre perspective.

Potential confounders

To assess the independent association between the exposure and outcomes, covariates were chosen based on the literature and clinical experience. Recipient factors (i.e. age, sex, race, body mass index at time of transplant discharge, smoking history, diabetes mellitus, chronic lung disease, cardiovascular disease, baseline estimated glomerular filtration rate, and time on dialysis), donor factors (i.e. donor age, body mass index at time of donation, donation type, and expanded-criteria status), and transplant factors (i.e. peak panel reactive antibody, delayed graft function, acute rejection within 30 d of discharge, and transplant era) were considered in multivariable analyses.

Statistical analysis

Categorical variables were described using frequencies and percentages. Continuous variables were described using mean ± standard deviation if normally distributed and median [interquartile range (IQR)] if skewed. Baseline characteristics were compared between patients who experienced EHR and patients who did not experience EHR, using the χ^2 test for categorical variables, the Student t-test for normally distributed continuous variables, and Wilcoxon rank-sum test for skewed continuous variables. The Kaplan-Meier product limit method was used to assess time from 30 d post-discharge to graft failure, death, or the composite by EHR status. Multivariable Cox proportional hazard models were used to estimate the independent association of EHR with graft failure, mortality, and LHR. Linear regression models were used to estimate the association between EHR and graft function during 1-year of post-transplant follow-up. Multiple imputation by chained equations method was used to address the degree of absence of all outcome variables [15]. Twotailed P values < 0.05 were considered statistically significant. Data management and analyses were performed using Stata/MP 12.0 (StataCorp, College Station, TX, United States). Statistical review of the study was performed by a biomedical statistician (Li Y from Toronto General Hospital).

RESULTS

A total of 1564 KTRs were eligible for inclusion in the study cohort. Application of the prespecified exclusion criteria



Famure O et al. Early hospital readmissions post kidney transplant

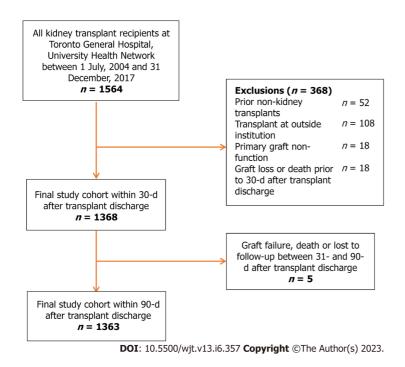


Figure 1 Study flow diagram.

resulted in a final study cohort of 1368 KTRs for 30-d EHR analyses (Figure 1). A final study cohort of 1333 KTRs was used for the 90-d EHR analyses, as 5 KTRs experienced death or graft failure or were lost to follow-up between 31-d and 90-d post-transplant. For the 30-d EHR analysis, the median follow-up time was 5.11 years (IQR: 3.16, 7.59), with 329 cases of graft failure, 145 cases of death, and 439 cases of LHR in the 1st year starting from 30 d after transplant discharge. For the 90-d EHR analysis, the median follow-up time was 5.05 years (IQR: 3.12, 7.52), with 324 cases of graft failure, 140 cases of death, and 368 cases of LHR in the 1st year starting from 90 d after transplant discharge.

Baseline recipient, donor, and transplant characteristics of both study cohorts are summarized in Table 1. The 30-d EHR study population was 60.0% male and 46.7% White. The 90-d EHR study population was 60.2% male and 47.4% White. A total of 307 (22.4%) and 394 (29.6%) KTRs experienced 30-d and 90-d EHRs, respectively. KTRs who experienced an EHR were more likely to have a longer duration of dialysis, an expanded donor criteria donor, and a previous case of biopsy-proven acute rejection and received transplantation between 2015-2017. Particularly, KTRs with 90-d EHR were older, more likely to have a history of diabetes, and more likely to have a previous case of rejection, spent a longer time on dialysis before transplant, had older donors, and received transplantation between 2015-2017. Other characteristics were similar between the EHR and non-EHR groups.

The 30-d EHR group did not have a higher cumulative probability of death-censored graft failure as compared to non-EHR KTR (Figure 2A); in contrast, the 90-d EHR group did show a greater probability of death-censored graft failure (log rank P = 0.01, Figure 2B). The 30-d and 90-d EHR groups had greater cumulative probabilities of LHR within 1 year (Log rank P < 0.001, Figure 2C and D) compared to the non-EHR group. The 30-d EHR group did not have a higher probability of death *vs* the non-EHR group (Figure 2E), whereas the 90-d EHR group displayed a higher probability of death (log rank P = 0.02, Figure 2F). Neither EHR group had a higher probability of the composite outcome of graft failure or death *vs* the non-EHR group (Figure 2G and H).

The 30-d and 90-d EHRs were independent predictors of LHR hazard ratio (HR): 1.73; 95% confidence interval (CI): 1.40, 2.13 for 30-d EHR and HR: 1.58; 95% CI: 1.27 to 1.97 for 90-d EHR (Table 2). Neither 30-d nor 90-d EHRs were associated with the other outcomes of interest in the multivariable Cox models. In multivariable linear regression models (Table 3), 30-d and 90-d EHRs were associated with lower graft function at 3 mo (HR: -2.60; 95% CI: -4.90 to -0.30) and 12 mo (HR: -3.11; 95% CI: -5.62 to -0.60) for 30-d EHR and lower function at 3 mo (HR: -3.08; 95% CI: -5.17 to -0.99), 9 mo (HR: -2.81; 95% CI: -5.24 to -0.39), and 12 mo (HR: -3.77; 95% CI: -6.15 to -1.38) for 90-d EHR.

The mean cost of hospital-based care per KTR in the 1st year post-transplant is shown in Figure 3. In the first 3 mo, the mean cost of care for KTR with an EHR was nearly three times higher than for those without EHR (Figure 3A). After 3 mo, the mean cost of care for the EHR group declined to levels comparable to the non-EHR group, with an exception at month 7. Similarly, the mean number of readmissions for the EHR group decreased after the first 3 mo post-transplant, though the EHR group had more readmissions than the non-EHR group overall (Supplementary Figure 1). When the cost of hospital-based care was examined cumulatively, the mean post-transplant cost was consistently higher for the EHR group than the non-EHR group (Figure 3B).

aishidena® WJT | https://www.wjgnet.com

Table 1 Baseline recipient, donor, and transplant characteristics by early hospital readmission status

	EHR within 30 d	l after transpla	ant discharg	EHR within 90 d after transplant discharge				
Variables	Number of patients, <i>n</i> = 1368	Yes, <i>n</i> = 307	No, <i>n</i> = 1061	P value	Number of patients, <i>n</i> = 1333	Yes, <i>n</i> = 394	No, <i>n</i> = 939	P value
Recipient characteristics								
Recipient age at transplant in yr, mean (± SD)	1368	52.4 (13.4)	51.4 (13.6)	0.26	1333	52.7 (13.4)	51.1 (13.6)	0.05
Recipient sex								
Male	821	185 (60.3%)	636 (59.9%)	0.92	802	235 (59.6%)	567 (60.4%)	0.80
Female	547	122 (39.7%)	425 (40.1%)		531	159 (40.4%)	372 (39.6%)	
Recipient race								
White	639	134 (56.3%)	505 (59.1%)	0.44	632	176 (57.1%)	456 (59.1%)	0.56
Non-white	454	104 (43.7%)	350 (40.9%)		448	132 (42.9%)	316 (40.9%)	
History of smoking								
Smoker	584	137 (44.8%)	447 (42.3%)	0.42	569	174 (44.5%)	395 (42.1%)	0.42
Non-smoker	780	169 (55.2%)	611 (57.8%)		760	217 (55.5%)	543 (57.9%)	
History of diabetes mellitus	467	111 (36.2%)	356 (33.6%)	0.40	455	151 (38.3%)	304 (32.4%)	0.04
History of chronic lung disease	57	14 (4.6%)	43 (4.1%)	0.70	56	21 (5.3%)	35 (3.7%)	0.19
History of cardiovascular disease	377	82 (26.7%)	295 (27.8%)	0.70	368	118 (30.0%)	250 (26.7%)	0.22
Recipient body mass index at transplant discharge in kg/m ² , mean (± SD)	1074	27.2 (6.0)	26.9 (5.9)	0.49	1333	52.7 (13.4)	51.1 (13.6)	0.05
Recipient eGFR at baseline in mL/min, mean (± SD)	1085	62.7 (26.5)	63.0 (28.0)	0.88	1072	60.7 (27.0)	64.0 (27.7)	0.08
Time on dialysis in yr, mean (± IQR)	1368	3.4 (1.2, 5.6)	3.2 (1.2, 5.3)	0.46	1333	3.5 (1.6, 5.8)	3.1 (1.1, 5.3)	0.02
Donor characteristics								
Donor age at donation in yr, mean (± SD)	1359	48.9 (14.2)	47.3 (15.0)	0.10	1325	49.3 (14.4)	47.0 (14.9)	0.01
Donor body mass index in kg/m^2 , (mean \pm SD)	1339	26.9 (5.6)	26.7 (5.4)	0.56	1305	26.7 (5.4)	26.8 (5.4)	0.70
Type of donation								
Deceased	766	178 (58.0%)	588 (55.4%)	0.43	742	234 (59.4%)	508 (54.1%)	0.08
Living	602	129 (42.0%)	473 (44.6%)		591	160 (40.6%)	431 (45.9%)	
Expanded criteria donor	256	70 (22.8%)	186 (17.5%)	0.04	249	94 (23.9%)	155 (16.5%)	0.002
Transplant characteristics								
Peak PRA								
0%	709	161 (52.6%)	548 (51.7%)	0.78	686	211 (53.7%)	475 (50.6%)	0.31
>0%	657	145	512		645	182	463	



Famure O et al. Early hospital readmissions post kidney transplant

		(47.4%)	(48.3%)			(46.3%)	(49.4%)	
Delayed graft function	276	57 (18.6%)	219 (20.6%)	0.43	265	79 (20.1%)	186 (19.8%)	0.92
Biopsy-proven acute rejection	85	46 (15.0%)	39 (3.7%)	< 0.001	98	59 (15.0%)	39 (4.2%)	< 0.001
Transplant era								
2009-2011	429	94 (30.6%)	335 (31.6%)	0.002	429	131 (33.3%)	298 (31.7%)	< 0.001
2012-2014	431	75 (24.4%)	356 (33.6%)		430	96 (24.4%)	334 (35.6%)	
2015-2017	508	138 (45.0%)	370 (34.9%)		474	167 (42.4%)	307 (32.7%)	

Mean and median values were reported with standard deviation and interquartile range, respectively. IQR: Interquartile range; eGFR: Estimated glomerular filtration rate; EHR: Early hospital readmissions; PRA: Panel reactive antibody; SD: Standard deviation.

Table 2 Association of early hospital readmission with graft failure or death, graft failure, death, and late hospital admissions (within 1 yr after the first 30 d or 90 d post-transplant discharge)

	30-d EHR			90-d EHR	90-d EHR			
Outcome	Number of	Full model ¹		Number of	Full model ¹			
	outcomes	HR (95%CI)	P value	outcomes	HR (95%CI)	P value		
Graft failure or death	237	1.06 (0.77-1.45)	0.73	232	1.21 (0.91-1.61)	0.19		
Graft failure	92	1.05 (0.62-1.77)	0.86	92	1.45 (0.92-2.29)	0.11		
Death	145	1.08 (0.73-1.60)	0.71	140	1.09 (0.75-1.57)	0.66		
LHR	439	1.73 (1.40-2.13)	< 0.001	368	1.58 (1.27-1.97)	< 0.001		

¹This Cox proportional hazard model for the association of 30-d early hospital readmissions on outcomes included early hospital readmission status, recipient characteristics (age, sex, race, body mass index at transplant discharge, history of smoking, diabetes, chronic lung disease and cardiovascular disease, estimated glomerular filtration rate at baseline, and time on dialysis), donor characteristics (age, body mass index at time of donation, donation type, and expanded-criteria status), and transplant characteristics (peak panel reactive antibodies, delayed graft function, acute rejection within 30 d of discharge, and transplant era). CI: Confidence interval; EHRs: Early hospital readmissions; HR: Hazard ratio; LHRs: Late hospital readmissions.

Table 3 Association of early hospital readmission with estimated glomerular filtration rate at 6-mo and 12-mo after transplant discharge

Outcomes	30-d HER, Full model ¹		90-d HER, Full model		
	Coefficient (95%CI)	P value	Coefficient (95%CI)	P value	
eGFR at 6 mo after transplant discharge	-1.38 (-3.87 to 1.12)	0.28	-2.18 (-4.40 to -0.03)	0.054	
eGFR at 12 mo after transplant discharge	-3.11 (-5.62 to -0.60)	0.02	-3.77 (-6.15 to -1.38)	0.002	

¹The linear regression model for the association of 30-d early hospital readmissions on estimated glomerular filtration rate included early hospital readmissions status, recipient characteristics (age, sex, race, body mass index at transplant discharge, history of smoking, diabetes, chronic lung disease and cardiovascular disease, estimated glomerular filtration rate at baseline, and time on dialysis), donor characteristics (age, body mass index at time of donation, donation type, and expanded-criteria status), and transplant characteristics (peak panel reactive antibody, delayed graft function, acute rejection within 30 d of discharge, and transplant era). CI: Confidence interval; eGFR: Estimated glomerular filtration rate; EHR: Early hospital readmissions.

DISCUSSION

In our patient cohort, the incidence of 30-d and 90-d EHRs was 22.4% and 29.5%, respectively. The 30-d EHR incidence was lower than those reported in the American studies by Luan et al[8] (36%) and McAdams-DeMarco et al[9] (31%). This may be related to differences in the study population as well as specific threshold and institutional criteria for admitting KTRs rather than outpatient care. Our results were comparable with the 30-d EHR incidence of 21% that was reported in a recent population-based Canadian study[2]. However, Naylor et al[2] found that 30-d EHR rates can vary even across different transplant centres within the province of Ontario, ranging from 16% to 27%.



Baisbidena® WJT | https://www.wjgnet.com

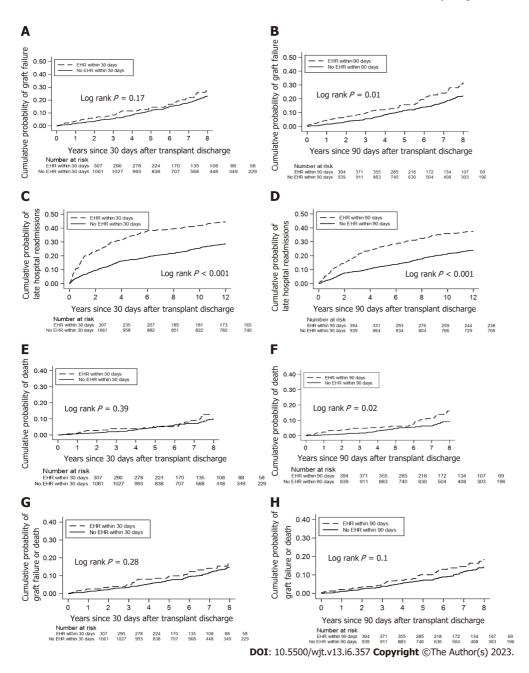


Figure 2 Cumulative probability of clinical outcomes, separated by early hospital readmission status, over 5 years of follow up. A: Graft failure for 30-d early hospital readmission (EHR) group; B: Graft failure for 90-d EHR; C: Late hospital readmissions for 30-d EHR; D: Late hospital readmissions for 90-d EHR; E: Death for 30-d EHR; F: Death for 90-d EHR; G: Composite of graft failure and death for 30-d EHR; H: Composite of graft failure and death for 90-d EHR.

After accounting for potential confounders, 30-d and 90-d EHRs were shown to be an independent predictor of LHR at 1-year post-transplant and poorer graft function. Our results corroborated recent observational studies that associated EHR with negative clinical outcomes among KTRs and other high-risk patient populations[7,16-19,20]. More specifically, Luan *et al*[8] and McAdams-DeMarco *et al*[9] also demonstrated that EHRs are associated with a higher risk of LHR and graft failure in KTRs. However, contrary to these studies, we did not find a statistically significant association between EHR and patient mortality. Additionally, while most studies focused on the impact of 30-d EHR[9,21], we expanded our EHR definition and were able to demonstrate that hospitalizations occurring within the first 3 mo after transplantation discharge are also associated with rehospitalizations up to 1 year post-transplant.

The relationship between EHR and inferior patient outcomes can be explained in several ways. Post-transplant conditions or complications that necessitate EHR could directly result in clinical events like graft failure or frequent hospital readmissions[8]. Alternately, KTRs with EHR may already possess pre-existing medical comorbidities (*e.g.*, diabetes mellitus, cardiovascular disease) that increase the likelihood of adverse clinical events after transplantation. In our study, the patients in the EHR group were more likely to have an expanded criteria donor and a history of acute rejection, which have been previously linked with mortality, graft failure, and hospitalizations after kidney transplant[5, 22]. EHRs are also associated with frailty, which is a marker of suboptimal transplant outcomes[12,23-26]. This factor may become increasingly important over time with an aging and subsequently a KTR population with more comorbidities[7].

WJT https://www.wjgnet.com

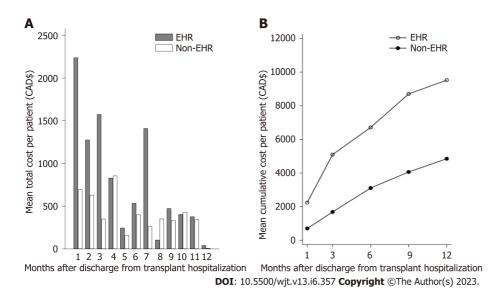


Figure 3 Costs of hospital-based care per kidney transplant recipient over 1-year after transplant discharge. A: Mean cost of hospital-based care per kidney transplant recipient per month; B: Cumulative cost of hospital-based care over 1-year after transplant discharge. EHR: Early hospital admission.

Moreover, patients transplanted in the more recent era (2015-2017) were more likely to have EHRs as compared to earlier transplant years. The transplant program at our centre has been expanding its pool of patients among both recipients and donors in more recent years to include more medically complicated patients such as expanded criteria donors.

EHR not only affects patient outcomes but is detrimental from a financial perspective. We observed that, on average, twice as much money was spent on EHR patients as compared to non-EHR patients. Hospital readmissions increase the financial burden on the healthcare system, costing 1.8 billion CAD annually (11% of annual inpatient costs)[27]. Moreover, the average cost of a second hospitalization is often greater than the first[27], which is particularly relevant to our finding that EHR increase the risk of LHR. Our analysis only focused on costs at a single transplant centre, thus the financial consequence might have been more significant if expenditure at other tertiary care centres and community-based hospitals were also taken into consideration.

Due to the risks and costs associated with EHR, there is considerable interest in clinical monitoring and prevention of EHR. However, despite the growing evidence in the literature, there are no specific clinical practice guidelines to manage and monitor KTRs with EHR. After transplant discharge, KTRs at the UHN Kidney Transplant Program are followed weekly for the 1st month, biweekly from months 2 to 3, monthly from months 4 to 6, bimonthly from months 7 to 12, every 3 to 4 mo from 13 to 24 mo, and then every 6 to 12 mo beyond 24 mo[28]. Like many other centres, a number of KTRs with stable kidney function from the UHN program are transferred from the hospital-based transplant unit to community-based general nephrology centres within the 1st year post-transplant. Thus, although there are standard practices in place for KTR management in general, there are no standardized strategies that are tailored specifically for those KTRs at risk of EHR.

KTRs who are at increased risk of EHR may benefit from multifaceted interventions that include: (1) Better educational strategies to improve medication knowledge and support capacity for self-care; (2) Collaborative care provided by transplant and general nephrologists; and (3) More frequent follow-up visits for an extended period of time[2,9,29]. Further investigation of these interventions would be required to determine the feasibility and efficiency of reducing EHR in KTRs. Previous studies have suggested that up to half of hospital readmissions for KTRs are preventable and can be reduced by early intervention[30]. Exploring the characteristics of KTRs with preventable EHR can inform the development and evaluation of prediction tools, which will aid clinicians in identifying high-risk patients[31].

With this study, we were able to extend the previous work on EHR and long-term outcomes of KTRs to a Canadian healthcare context. Our methodology involved a standardized and comprehensive collection of patient and hospitalization data for a relatively large study population of over 1000 KTRs[14]. Moreover, we benefited from exploring the use of 90-d EHR (in addition to the previously used 30-d EHR definition) for the assessment of outcomes. Nevertheless, some limitations to our study also warrant discussion. First, the generalizability of our findings may be limited by the singlecentre study design. Second, this study was based on observational data. Therefore, we cannot confirm that changes in EHR would improve long-term outcomes. Third, non-UHN readmissions may have been missed since we relied on UHN clinical notes to determine readmissions within the 1st year. However, it is unlikely that many events were missed since patients are instructed to contact the transplant centre if they are admitted to any facilities outside of UHN, and hospitalization events are checked with each patient at every clinic visit. Finally, while patient and hospitalization data could be verified with patient charts and electronic records, our cost data was solely obtained from the UHN financial services and was difficult to verify independently. However, these cost data are used for hospital planning and budgeting and were sufficient for their intended purpose in our study.

WJT | https://www.wjgnet.com

CONCLUSION

In summary, EHR after kidney transplantation was associated with a greater risk of LHR at 1-year post-transplant, suboptimal kidney function, and higher hospital-based care costs. The 90-d window after discharge from transplant hospitalization, in addition to the frequently used 30-d post-transplant period, marks a novel opportunity to evaluate the risks for KTRs. Further studies are required to determine which EHRs are preventable and implement reliable tools that can reduce EHR after kidney transplantation.

ARTICLE HIGHLIGHTS

Research background

Early hospital readmissions (EHRs) post-kidney transplantation adversely impact clinical outcomes such as graft function and patient mortality as well as healthcare costs. A better understanding of EHR can facilitate improved discharge planning and long-term outpatient management post kidney transplant.

Research motivation

Associations between EHR and suboptimal clinical outcomes post kidney transplant have not been extensively studied in a Canadian healthcare setting. We sought to explore the burden of EHR on kidney transplant recipients (KTRs) and the Canadian healthcare system in a large transplant centre.

Research objectives

The objectives of our study were to examine the impact of EHR on graft outcomes, patient mortality, late hospital readmissions (LHRs), and hospital costs in a Canadian transplant setting.

Research methods

This was a single centre cohort study of 1564 KTRs transplanted between 2009-2017. Analyses were separated by patients with no EHRs, patients with EHRs within 30 d of transplant, and those with EHRs within 90 d of transplant. Multivariable Cox and linear regression models were used to examine EHR, LHR, and outcomes including graft function and patient mortality.

Research results

EHRs post kidney transplant were associated with subsequent LHRs, suboptimal kidney function, and a higher burden on the healthcare system.

Research conclusions

EHRs post kidney transplant are associated with suboptimal patient outcomes and higher burdens on the healthcare system. Expanding the window of readmissions to 90 d post-transplant revealed an important target for reducing the risk of suboptimal outcomes.

Research perspectives

A better understanding of EHR can contribute to the development of prediction tools to identify those KTRs at risk of EHR and thus a standardized approach to manage and target these patients.

FOOTNOTES

Author contributions: Famure O and Kim SJ formulated the research question; Famure O, Kim ED, Huang J, Zyla R, Au M, Chen PX, Sultan H, Ashwin M, and Kim SJ designed the study; Kim ED, Huang J, Zyla R, Au M, Chen PX, Sultan H, Ashwin M, and Minkovich M performed the research; Li Y analysed the data; Famure O, Kim ED, Li Y, Huang J, Zyla R, Au M, Chen PX, Sultan H, Ashwin M, Minkovich M, and Kim SJ interpreted the data; Famure O, Kim ED, Huang J, Zyla R, Au M, Chen PX, Sultan H, Ashwin M, Minkovich M, and Kim SJ wrote the paper.

Institutional review board statement: The study was reviewed and approved by the University Health Network Institutional Review Board.

Conflict-of-interest statement: The authors have no conflicts of interest to disclose.

Data sharing statement: Technical appendix, statistical code, and dataset available from the corresponding author at michelleminkovich@gmail.com. Consent was not obtained but the presented data are anonymized and risk of identification is low.

Open-Access: This article is an open-access article that was selected by an in-house editor and fully peer-reviewed by external reviewers. It is distributed in accordance with the Creative Commons Attribution NonCommercial (CC BY-NC 4.0) license, which permits others to distribute, remix, adapt, build upon this work non-commercially, and license their derivative works on different terms, provided the



WJT https://www.wjgnet.com

original work is properly cited and the use is non-commercial. See: https://creativecommons.org/Licenses/by-nc/4.0/

Country/Territory of origin: Canada

ORCID number: Michelle Minkovich 0000-0001-8575-6680.

S-Editor: Lin C L-Editor: Filipodia P-Editor: Zhang YL

REFERENCES

- Abecassis M, Bartlett ST, Collins AJ, Davis CL, Delmonico FL, Friedewald JJ, Hays R, Howard A, Jones E, Leichtman AB, Merion RM, 1 Metzger RA, Pradel F, Schweitzer EJ, Velez RL, Gaston RS. Kidney transplantation as primary therapy for end-stage renal disease: a National Kidney Foundation/Kidney Disease Outcomes Quality Initiative (NKF/KDOQITM) conference. Clin J Am Soc Nephrol 2008; 3: 471-480 [PMID: 18256371 DOI: 10.2215/CJN.05021107]
- Naylor KL, Knoll GA, Allen B, Li AH, Garg AX, Lam NN, McCallum MK, Kim SJ. Trends in Early Hospital Readmission After Kidney 2 Transplantation, 2002 to 2014: A Population-Based Multicenter Cohort Study. Transplantation 2018; 102: e171-e179 [PMID: 29293186 DOI: 10.1097/TP.000000000002036
- Tavares MG, Tedesco-Silva Junior H, Pestana JOM. Early Hospital Readmission (EHR) in kidney transplantation: a review article. J Bras 3 Nefrol 2020; 42: 231-237 [PMID: 32227073 DOI: 10.1590/2175-8239-JBN-2019-0089]
- Harhay M, Lin E, Pai A, Harhay MO, Huverserian A, Mussell A, Abt P, Levine M, Bloom R, Shea JA, Troxel AB, Reese PP. Early 4 rehospitalization after kidney transplantation: assessing preventability and prognosis. Am J Transplant 2013; 13: 3164-3172 [PMID: 24165498 DOI: 10.1111/ajt.12513]
- 5 McAdams-Demarco MA, Grams ME, Hall EC, Coresh J, Segev DL. Early hospital readmission after kidney transplantation: patient and center-level associations. Am J Transplant 2012; 12: 3283-3288 [PMID: 23016838 DOI: 10.1111/j.1600-6143.2012.04285.x]
- Kang IC, Kim IK, Son S, Ju MK. Impact of Early Hospital Readmissions After Kidney Transplantation on Graft Function. Transplant Proc 6 2018; 50: 2359-2362 [PMID: 30316358 DOI: 10.1016/j.transproceed.2017.12.062]
- Li AH, Lam NN, Naylor KL, Garg AX, Knoll GA, Kim SJ. Early Hospital Readmissions After Transplantation: Burden, Causes, and 7 Consequences. Transplantation 2016; 100: 713-718 [PMID: 26469984 DOI: 10.1097/TP.00000000000917]
- Luan FL, Barrantes F, Roth RS, Samaniego M. Early hospital readmissions post-kidney transplantation are associated with inferior clinical 8 outcomes. Clin Transplant 2014; 28: 487-493 [PMID: 24579998 DOI: 10.1111/ctr.12347]
- McAdams-Demarco MA, Grams ME, King E, Desai NM, Segev DL. Sequelae of early hospital readmission after kidney transplantation. Am 9 J Transplant 2014; 14: 397-403 [PMID: 24447652 DOI: 10.1111/ajt.12563]
- 10 Iqbal K, Hasanain M, Rathore SS, Iqbal A, Kazmi SK, Yasmin F, Koritala T, Thongprayoon C, Surani S. Incidence, predictors, and outcomes of early hospital readmissions after kidney transplantation: Systemic review and meta-analysis. Front Med (Lausanne) 2022; 9: 1038315 [PMID: 36405595 DOI: 10.3389/fmed.2022.1038315]
- Altamimi AR, Alrzoug FK, Aljaafri ZA, Alahmadi F, Alsuwailem Y, Dendini F. Incidence and Causes of Early Hospital Readmissions After 11 Living-Donor Renal Transplant at King Abdulaziz Medical City, Riyadh. Cureus 2023; 15: e40254 [PMID: 3744081] DOI: 10.7759/cureus.40254
- 12 Parajuli S, Astor BC, Lorden HM, O'Toole KA, Wallschlaeger RE, Breyer IC, Dodin B, Aziz F, Garonzik-Wang J, Mandelbrot DA. Analysis of individual components of frailty: Pre-transplant grip strength is the strongest predictor of post kidney transplant outcomes. Clin Transplant 2022; **36**: e14827 [PMID: 36166355 DOI: 10.1111/ctr.14827]
- Moein M, Vlassis IM, Kim L, Hanlon M, Saidi R. Early readmissions post kidney transplantation: lessons learned. Actas Urol Esp (Engl Ed) 13 2023; 47: 382-389 [PMID: 36871623 DOI: 10.1016/j.acuroe.2023.03.001]
- Famure O, Phan NA, Kim SJ. Health information management for research and quality assurance: the Comprehensive Renal Transplant 14 Research Information System. Healthc Manage Forum 2014; 27: 30-36 [PMID: 25109135 DOI: 10.1016/j.hcmf.2013.11.002]
- White IR, Royston P, Wood AM. Multiple imputation using chained equations: Issues and guidance for practice. Stat Med 2011; 30: 377-399 15 [PMID: 21225900 DOI: 10.1002/sim.4067]
- Berman K, Tandra S, Forssell K, Vuppalanchi R, Burton JR Jr, Nguyen J, Mullis D, Kwo P, Chalasani N. Incidence and predictors of 30-day 16 readmission among patients hospitalized for advanced liver disease. Clin Gastroenterol Hepatol 2011; 9: 254-259 [PMID: 21092762 DOI: 10.1016/j.cgh.2010.10.035]
- Curtis JP, Schreiner G, Wang Y, Chen J, Spertus JA, Rumsfeld JS, Brindis RG, Krumholz HM. All-cause readmission and repeat 17 revascularization after percutaneous coronary intervention in a cohort of medicare patients. J Am Coll Cardiol 2009; 54: 903-907 [PMID: 19712799 DOI: 10.1016/j.jacc.2009.04.076]
- 18 Greenblatt DY, Greenberg CC, Kind AJ, Havlena JA, Mell MW, Nelson MT, Smith MA, Kent KC. Causes and implications of readmission after abdominal aortic aneurysm repair. Ann Surg 2012; 256: 595-605 [PMID: 22964736 DOI: 10.1097/SLA.0b013e31826b4bfe]
- 19 Lum HD, Studenski SA, Degenholtz HB, Hardy SE. Early hospital readmission is a predictor of one-year mortality in community-dwelling older Medicare beneficiaries. J Gen Intern Med 2012; 27: 1467-1474 [PMID: 22692634 DOI: 10.1007/s11606-012-2116-3]
- Yousufuddin M, Young N, Keenan L, Olson T, Shultz J, Doyle T, Ahmmad E, Arumaithurai K, Takahashi P, Murad MH. Effect of early 20 hospital readmission and comorbid conditions on subsequent long-term mortality after transient ischemic attack. Brain Behav 2017; 7: e00865 [PMID: 29299384 DOI: 10.1002/brb3.865]
- Tavares MG, Cristelli MP, Ivani de Paula M, Viana L, Felipe CR, Proença H, Aguiar W, Wagner Santos D, Tedesco-Silva Junior H, Medina 21 Pestana JO. Early hospital readmission after kidney transplantation under a public health care system. Clin Transplant 2019; 33: e13467 [PMID: 30580452 DOI: 10.1111/ctr.13467]
- Lafranca JA, IJermans JN, Betjes MG, Dor FJ. Body mass index and outcome in renal transplant recipients: a systematic review and meta-22



WJT | https://www.wjgnet.com

analysis. BMC Med 2015; 13: 111 [PMID: 25963131 DOI: 10.1186/s12916-015-0340-5]

- Cheng XS, Lentine KL, Koraishy FM, Myers J, Tan JC. Implications of Frailty for Peritransplant Outcomes in Kidney Transplant Recipients. 23 Curr Transplant Rep 2019; 6: 16-25 [PMID: 31131186 DOI: 10.1007/s40472-019-0227-z]
- Hughes LD, Witham MD. Causes and correlates of 30 day and 180 day readmission following discharge from a Medicine for the Elderly 24 Rehabilitation unit. BMC Geriatr 2018; 18: 197 [PMID: 30153802 DOI: 10.1186/s12877-018-0883-3]
- Kahlon S, Pederson J, Majumdar SR, Belga S, Lau D, Fradette M, Boyko D, Bakal JA, Johnston C, Padwal RS, McAlister FA. Association 25 between frailty and 30-day outcomes after discharge from hospital. CMAJ 2015; 187: 799-804 [PMID: 26009583 DOI: 10.1503/cmaj.150100]
- Ross KH, Jaar BG, Lea JP, Masud T, Patzer RE, Plantinga LC. Long-term outcomes among Medicare patients readmitted in the first year of 26 hemodialysis: a retrospective cohort study. BMC Nephrol 2019; 20: 285 [PMID: 31357952 DOI: 10.1186/s12882-019-1473-0]
- Canadian Institute for Health Information. All-cause readmission to acute care and return to the emergency department. 2012. [cited 14 27 October 2023]. Available from: https://publications.gc.ca/collections/collection_2013/icis-cihi/H118-93-2012-eng.pdf
- Wu WK, Famure O, Li Y, Kim SJ. Delayed graft function and the risk of acute rejection in the modern era of kidney transplantation. Kidney 28 Int 2015; 88: 851-858 [PMID: 26108067 DOI: 10.1038/ki.2015.190]
- 29 Leppin AL, Gionfriddo MR, Kessler M, Brito JP, Mair FS, Gallacher K, Wang Z, Erwin PJ, Sylvester T, Boehmer K, Ting HH, Murad MH, Shippee ND, Montori VM. Preventing 30-day hospital readmissions: a systematic review and meta-analysis of randomized trials. JAMA Intern Med 2014; 174: 1095-1107 [PMID: 24820131 DOI: 10.1001/jamainternmed.2014.1608]
- Hogan J, Arenson MD, Adhikary SM, Li K, Zhang X, Zhang R, Valdez JN, Lynch RJ, Sun J, Adams AB, Patzer RE. Assessing Predictors of 30 Early and Late Hospital Readmission After Kidney Transplantation. Transplant Direct 2019; 5: e479 [PMID: 31576375 DOI: 10.1097/TXD.000000000000918]
- Taber DJ, Palanisamy AP, Srinivas TR, Gebregziabher M, Odeghe J, Chavin KD, Egede LE, Baliga PK. Inclusion of dynamic clinical data 31 improves the predictive performance of a 30-day readmission risk model in kidney transplantation. Transplantation 2015; 99: 324-330 [PMID: 25594549 DOI: 10.1097/TP.000000000000565]





Published by Baishideng Publishing Group Inc 7041 Koll Center Parkway, Suite 160, Pleasanton, CA 94566, USA Telephone: +1-925-3991568 E-mail: bpgoffice@wjgnet.com Help Desk: https://www.f6publishing.com/helpdesk https://www.wjgnet.com

