World Journal of Gastrointestinal Surgery

World J Gastrointest Surg 2023 May 27; 15(5): 745-1006





Published by Baishideng Publishing Group Inc

WJGS

World Journal of Gastrointestinal Surgery

Contents

Monthly Volume 15 Number 5 May 27, 2023

REVIEW

- 745 Impact of anastomotic leakage on long-term prognosis after colorectal cancer surgery Tonini V, Zanni M
- 757 Application of indocyanine green in surgery: A review of current evidence and implementation in trauma patients

Abdelrahman H, El-Menyar A, Peralta R, Al-Thani H

MINIREVIEWS

- 776 Global dissemination of minimally invasive living donor hepatectomy: What are the barriers? Kakos CD, Papanikolaou A, Ziogas IA, Tsoulfas G
- Post-COVID-19 cholangiopathy: Current understanding and management options 788 Veerankutty FH, Sengupta K, Vij M, Rammohan A, Jothimani D, Murali A, Rela M
- 799 Changing trends in the minimally invasive surgery for corrosive esophagogastric stricture Kalayarasan R, Durgesh S

ORIGINAL ARTICLE

Basic Study

812 Distribution of splenic artery lymph nodes and splenic hilar lymph nodes Umebayashi Y, Muro S, Tokunaga M, Saito T, Sato Y, Tanioka T, Kinugasa Y, Akita K

Case Control Study

825 Preservation of left colic artery in laparoscopic colorectal operation: The benefit challenge Liu FC, Song JN, Yang YC, Zhang ZT

Retrospective Cohort Study

- 834 Surgical management of high-grade pancreatic injuries: Insights from a high-volume pancreaticobiliary specialty unit Chui JN, Kotecha K, Gall TM, Mittal A, Samra JS
- 847 Surgical management of hydatid cyst disease of the liver: An improvement from our previous experience? Zaharie F, Valean D, Zaharie R, Popa C, Mois E, Schlanger D, Fetti A, Zdrehus C, Ciocan A, Al-Hajjar N

Retrospective Study

859 Influence of liver function after laparoscopy-assisted vs totally laparoscopic gastrectomy Xiao F, Qiu XF, You CW, Xie FP, Cai YY



	World Journal of Gastrointestinal Surgery
ontei	Monthly Volume 15 Number 5 May 27, 2023
871	Rikkunshito increases appetite by enhancing gastrointestinal and incretin hormone levels in patients who underwent pylorus-preserving pancreaticoduodenectomy: A retrospective study
	Kono H, Hosomura N, Amemiya H, Shoda K, Furuya S, Akaike H, Kawaguchi Y, Kawaida H, Ichikawa D
882	Diagnostic performance of texture analysis in the differential diagnosis of perianal fistulising Crohn's disease and glandular anal fistula
	Zhu X, Ye DD, Wang JH, Li J, Liu SW
892	Elderly patients over 80 years undergoing colorectal cancer resection: Development and validation of a predictive nomogram for survival
	Chok AY, Zhao Y, Chen HLR, Tan IEH, Chew DHW, Zhao Y, Au MKH, Tan EJKW
906	Retrospective efficacy analysis of olaparib combined with bevacizumab in the treatment of advanced colorectal cancer
	Jiang YL, Fu XY, Yin ZH
	Observational Study
917	CD4 ⁺ CD25 ⁺ regulatory T cells decreased future liver remnant after associating liver partition and porta vein ligation for staged hepatectomy
	Wang W, Ye CH, Deng ZF, Wang JL, Zhang L, Bao L, Xu BH, Zhu H, Guo Y, Wen Z
931	Diagnostic value of matrix metalloproteinases 2, 7 and 9 in urine for early detection of colorectal cancer
	Peng L, Zhang X, Zhang ML, Jiang T, Zhang PJ
	SYSTEMATIC REVIEWS
940	How far is the endoscopist to blame for a percutaneous endoscopic gastrostomy complication?
	Stavrou G, Gionga P, Chatziantoniou G, Tzikos G, Menni A, Panidis S, Shrewsbury A, Kotzampassi K
	META-ANALYSIS
953	Nutritional status efficacy of early nutritional support in gastrointestinal care: A systematic review and meta-analysis
	He LB, Liu MY, He Y, Guo AL
	CASE REPORT
965	Precise mapping of hilar cholangiocarcinoma with a skip lesion by SpyGlass cholangioscopy: A case report
	Chiang CH, Chen KC, Devereaux B, Chung CS, Kuo KC, Lin CC, Lin CK, Wang HP, Chen KH
972	Mallory-Weiss syndrome from giant gastric trichobezoar: A case report
	Lieto E, Auricchio A, Belfiore MP, Del Sorbo G, De Sena G, Napolitano V, Ruggiero A, Galizia G, Cardella F
978	Giant teratoma with isolated intestinal duplication in adult: A case report and review of literature
	Xiong PF, Yang L, Mou ZQ, Jiang Y, Li J, Ye MX

Computer-assisted rescue of the inferior mesenteric artery in a child with a giant ganglioneuroblastoma: A 984 case report

Xiu WL, Liu J, Zhang JL, Su N, Wang FJ, Hao XW, Wang FF, Dong Q



Contei	World Journal of Gastrointestinal Surgery hts Monthly Volume 15 Number 5 May 27, 2023
992	Curative resection of leiomyosarcoma of the descending colon with metachronous liver metastasis: A case report
	Lee SH, Bae SH, Lee SC, Ahn TS, Kim Z, Jung HI
1000	Modified endoscopic submucosal tunnel dissection for large esophageal submucosal gland duct adenoma: A case report
	Chen SY, Xie ZF, Jiang Y, Lin J, Shi H



Contents

World Journal of Gastrointestinal Surgery

Monthly Volume 15 Number 5 May 27, 2023

ABOUT COVER

Editorial Board Member of World Journal of Gastrointestinal Surgery, Ashok Kumar, BSc, FACS, FASCRS, FICS, FRCS, FRCS (Ed), MBBS, MCh, Professor, Department of Surgical Gastroenterology, Sanjay Gandhi Post Graduate Institute of Medical Sciences, Lucknow 226014, Uttar Pradesh, India. doc.ashokgupta@gmail.com

AIMS AND SCOPE

The primary aim of World Journal of Gastrointestinal Surgery (WJGS, World J Gastrointest Surg) is to provide scholars and readers from various fields of gastrointestinal surgery with a platform to publish high-quality basic and clinical research articles and communicate their research findings online.

WJGS mainly publishes articles reporting research results and findings obtained in the field of gastrointestinal surgery and covering a wide range of topics including biliary tract surgical procedures, biliopancreatic diversion, colectomy, esophagectomy, esophagostomy, pancreas transplantation, and pancreatectomy, etc.

INDEXING/ABSTRACTING

The WJGS is now abstracted and indexed in Science Citation Index Expanded (SCIE, also known as SciSearch®), Current Contents/Clinical Medicine, Journal Citation Reports/Science Edition, PubMed, PubMed Central, Reference Citation Analysis, China National Knowledge Infrastructure, China Science and Technology Journal Database, and Superstar Journals Database. The 2022 Edition of Journal Citation Reports® cites the 2021 impact factor (IF) for WJGS as 2.505; IF without journal self cites: 2.473; 5-year IF: 3.099; Journal Citation Indicator: 0.49; Ranking: 104 among 211 journals in surgery; Quartile category: Q2; Ranking: 81 among 93 journals in gastroenterology and hepatology; and Quartile category: Q4.

RESPONSIBLE EDITORS FOR THIS ISSUE

Production Editor: Rui-Rui Wu; Production Department Director: Xiang Li; Editorial Office Director: Jia-Ru Fan.

NAME OF JOURNAL	INSTRUCTIONS TO AUTHORS
World Journal of Gastrointestinal Surgery	https://www.wjgnet.com/bpg/gerinfo/204
ISSN	GUIDELINES FOR ETHICS DOCUMENTS
ISSN 1948-9366 (online)	https://www.wjgnet.com/bpg/GerInfo/287
LAUNCH DATE	GUIDELINES FOR NON-NATIVE SPEAKERS OF ENGLISH
November 30, 2009	https://www.wjgnet.com/bpg/gerinfo/240
FREQUENCY	PUBLICATION ETHICS
Monthly	https://www.wjgnet.com/bpg/GerInfo/288
EDITORS-IN-CHIEF	PUBLICATION MISCONDUCT
Peter Schemmer	https://www.wjgnet.com/bpg/gerinfo/208
EDITORIAL BOARD MEMBERS	ARTICLE PROCESSING CHARGE
https://www.wjgnet.com/1948-9366/editorialboard.htm	https://www.wjgnet.com/bpg/gerinfo/242
PUBLICATION DATE	STEPS FOR SUBMITTING MANUSCRIPTS
May 27, 2023	https://www.wjgnet.com/bpg/GerInfo/239
COPYRIGHT	ONLINE SUBMISSION
© 2023 Baishideng Publishing Group Inc	https://www.f6publishing.com

© 2023 Baishideng Publishing Group Inc. All rights reserved. 7041 Koll Center Parkway, Suite 160, Pleasanton, CA 94566, USA E-mail: bpgoffice@wjgnet.com https://www.wjgnet.com



S WÛ

World Journal of Gastrointestinal Surgery

Submit a Manuscript: https://www.f6publishing.com

World J Gastrointest Surg 2023 May 27; 15(5): 953-964

DOI: 10.4240/wjgs.v15.i5.953

ISSN 1948-9366 (online)

META-ANALYSIS

Nutritional status efficacy of early nutritional support in gastrointestinal care: A systematic review and meta-analysis

Li-Bin He, Ming-Yuan Liu, Yue He, Ai-Lin Guo

Specialty type: Nutrition and dietetics

Provenance and peer review: Unsolicited article; Externally peer reviewed.

Peer-review model: Single blind

Peer-review report's scientific quality classification

Grade A (Excellent): 0 Grade B (Very good): B Grade C (Good): C, C Grade D (Fair): 0 Grade E (Poor): 0

P-Reviewer: Haghpanah A, Iran; Silva LD, Brazil; Tan RJDD, Philippines

Received: January 12, 2023 Peer-review started: January 12, 2023 First decision: February 10, 2023 Revised: February 20, 2023 Accepted: March 31, 2023 Article in press: March 31, 2023 Published online: May 27, 2023



Li-Bin He, Department of Anesthesia and Surgery, Xiang'an Hospital Affiliated to Xiamen University, Xiamen 361100, Fujian Province, China

Ming-Yuan Liu, Department of Endocrine, Xiang'an Hospital, Xiamen University, Xiamen 361100, Fujian Province, China

Yue He, Department of Rheumatology and Immunology, Run Run Shaw Hospital, Medical College of Zhejiang University, Hangzhou 310000, Zhejiang Province, China

Ai-Lin Guo, Department of Cardiac Surgery, Hospital of Xiamen University, School of Medicine, Xiamen University, Xiamen 361100, Fujian Province, China

Corresponding author: Ai-Lin Guo, RN, Master's Student, Department of Cardiac Surgery, Hospital of Xiamen University, School of Medicine, Xiamen University, Xiang'an South Road, Xiang'an District, Xiamen 361100, Fujian Province, China. 408693301@qq.com

Abstract

BACKGROUND

Gastrointestinal surgery is a complicated process used to treat many gastrointestinal diseases, and it is associated with a large trauma: Most patients often have different degrees of malnutrition and immune dysfunction before surgery and are prone to various infectious complications during postoperative recovery, thus affecting the efficacy of surgical treatment. Therefore, early postoperative nutritional support can provide essential nutritional supply, restore the intestinal barrier and reduce complication occurrence. However, different studies have shown different conclusions.

AIM

To assess whether early postoperative nutritional support can improve the nutritional status of patients based on literature search and meta-analysis.

METHODS

Articles comparing the effect of early nutritional support and delayed nutritional support were retrieved from PubMed, EMBASE, Springer Link, Ovid, China National Knowledge Infrastructure, China Biology Medicine databases. Notably, only randomized controlled trial articles were retrieved from the databases (from establishment date to October 2022). The risk of bias of the included articles was determined using Cochrane Risk of Bias V2.0. The outcome indicators, such as albumin, prealbumin, and total protein, after statistical intervention were



combined.

RESULTS

Fourteen literatures with 2145 adult patients undergoing gastrointestinal surgery (1138 patients (53.1%) receiving early postoperative nutritional support and 1007 patients (46.9%) receiving traditional nutritional support or delayed nutritional support) were included in this study. Seven of the 14 studies assessed early enteral nutrition while the other seven studies assessed early oral feeding. Furthermore, six literatures had "some risk of bias," and eight literatures had "low risk". The overall quality of the included studies was good. Meta-analysis showed that patients receiving early nutritional support had slightly higher serum albumin levels, than patients receiving delayed nutritional support [MD (mean difference) = 3.51, 95% CI: -0.05 to 7.07, Z = 1.93, P = 0.05]. Also, patients receiving early nutritional support had shorter hospital stay (MD = -2.29, 95% CI: -2.89 to -1.69), Z = -7.46, P < 0.0001 shorter first defecation time (MD = -1.00, 95% CI: -1.37 to -0.64), Z = -1.005.42, *P* < 0.0001), and fewer complications (Odd ratio = 0.61, 95%CI: 0.50 to 0.76, *Z* = -4.52, *P* < 0.0001) than patients receiving delayed nutritional support.

CONCLUSION

Early enteral nutritional support can slightly shorten the defecation time and overall hospital stay, reduce complication incidence, and accelerate the rehabilitation process of patients undergoing gastrointestinal surgery.

Key Words: Early nutritional support; Gastrointestinal care; Nutritional status; Gastrointestinal surgery; Gastrointestinal diseases

©The Author(s) 2023. Published by Baishideng Publishing Group Inc. All rights reserved.

Core Tip: Gastrointestinal tract surgery is a complex process, with a wide range of operations and large trauma. It is easy to have various infectious complications in postoperative recovery, which affects the efficacy of surgical treatment. Early postoperative nutritional support can provide necessary nutrition, restore intestinal barrier, and reduce complications. However, whether early postoperative nutritional support can significantly improve the nutritional status of patients, different studies have reached different conclusions. This study used literature retrieval and Meta analysis to conduct quantitative analysis. It was found that early enteral nutrition support could shorten the defecation time after gastrointestinal surgery, the overall hospital stay, reduce the incidence of complications, and speed up the rehabilitation process. However, the improvement of nutritional status was not significant.

Citation: He LB, Liu MY, He Y, Guo AL. Nutritional status efficacy of early nutritional support in gastrointestinal care: A systematic review and meta-analysis. World J Gastrointest Surg 2023; 15(5): 953-964 URL: https://www.wjgnet.com/1948-9366/full/v15/i5/953.htm DOI: https://dx.doi.org/10.4240/wjgs.v15.i5.953

INTRODUCTION

Gastrointestinal diseases (especially tumors) are becoming common yearly, thus seriously threatening the health and quality of life of many patients and burdening families and the whole society [1,2]. Gastrointestinal surgery is a complicated process used to treat many gastrointestinal diseases and is associated with large trauma. Patients have different degrees of malnutrition and immune dysfunction before surgery and are prone to various infectious complications during postoperative recovery, affecting the efficacy of surgical treatment[3]. However, nutritional support therapy can improve the above problems. Perioperative enteral or parenteral nutritional support provides the necessary nutritional supply and energy demand, thus improving the nutritional status of the patients and promoting early recovery of normal physiological function, especially gastrointestinal function. As a result, nutritional support therapy has received great clinical attention in recent years[4]. Parenteral nutrition (PN) and enteral nutrition (EN) are the most commonly used nutritional support methods. PN is mostly used in the early stage after gastrointestinal surgery in clinical practice[5]. However, PN can cause metabolic and functional complications by affecting intestinal mucosal metabolism and function, leading to impairment of the intestinal mucosal barrier, bacterial and endotoxin translocation, and increasing the incidence of enterogenous infections[6]. The rapid development of fast-track surgical nutrition in recent years can improve postoperative small intestinal peristalsis, digestion, and



absorption function after a few hours of abdominal surgery, thus promoting the rapid development of early postoperative EN and early EN support[7]. Jordan *et al*[8] indicated that early EN can improve the reconstruction of the immune barrier, accelerate postoperative recovery, reduce complication incidence, and shorten the length of hospital stay. Besides, early EN is simpler, economical, and free of serious complications. However, no meta-analysis has studied the effect of early EN on nutritional status. Das *et al*[9] showed that early EN support cannot significantly improve the nutritional status of patients compared with traditional nutritional support. This study aimed to quantitatively investigate the effect of early nutritional support on nutritional status of patients undergoing gastrointestinal surgery based on meta-analysis.

MATERIALS AND METHODS

Database

All articles published before October 2022 were retrieved from PubMed, EMBASE, Scopus, Web of Science, China National Knowledge Infrastructure, and Chinese BioMedical Literature Database, regardless of the language. The clinical study registration website (Clinicaltrials.org) was also checked to avoid missing unpublished literature.

Search strategy

The following keywords were used for literature search: ("early"[All Fields] AND ("nutritional support"[MeSH Terms] OR ("nutritional"[All Fields] AND "support"[All Fields]) OR "nutritional support"[All Fields]) AND ("digestive system surgical procedures"[MeSH Terms] OR ("digestive"[All Fields] AND "system"[All Fields] AND "surgical"[All Fields] AND "procedures"[All Fields]) OR "digestive system surgical procedures"[All Fields] OR ("gastrointestinal"[All Fields]) OR "surgery"[All Fields]) OR "gastrointestinal surgery"[All Fields])) AND (randomized controlled trial[Filter]).

Inclusion and exclusion criteria

Inclusion criteria: (1) Only single or multi-center randomized controlled trials (RCTs); (2) Patients undergoing gastrointestinal surgery, including esophageal cancer resection, gastric cancer resection, pancreatic cancer resection, acute pancreatitis, colorectal cancer resection and other types of surgery, excluding patients intolerant to early EN support; (3) Good quality studies based on implementation process (randomization process, data deviation, and data measurement). The patients were divided into the experimental group (observation group) and the control group. The possibility of deviation from the established intervention in the study quality was evacuated if there were differences in the basic data, such as age, type, tumor grade, and surgical classification between the two groups. Patients in the two groups underwent surgery via the same surgical methods, preoperative preparation, and infection control. However, patients in the experimental group began to receive nutritional support in the early postoperative period, while those in the control group received traditional nutritional support or delayed nutritional support. Early nutritional support was performed 1-3 d after surgery (enteral nutritional support, oral feeding of liquid diet, PN, or a mixture of multiple nutritional support methods), while conventional nutritional support was given using indwelling intestinal nasal tube, conventional intravenous infusion. The patients were gradually given clear water, liquid food, semiliquid food after the first defecation; and (4) The primary outcome indicators included nutritional status indicators, serum albumin indicators, serum prealbumin indicators, and serum total protein indicators after the intervention, while the secondary outcome indicators included length of hospital stay, first defecation time, and incidence of postoperative complications.

Exclusion criteria: (1) Non-RCT studies (descriptive literature, observational studies, meeting minutes, review studies); (2) Studies with stroke patients, joint replacement patients, and other patients undergoing non-gastrointestinal surgery; (3) Studies with no nutritional status outcome indicators, or where data on outcome indicators could not be obtained; and (4) Studies comparing different nutritional formulations, or studies comparing EN with PN.

Literature quality evaluation

The quality of the included RCTs was conducted using Cochrane Risk of Bias V2.0[10]. This process involved five domains (randomization process, implementation bias, data bias, data measurement bias, and selection bias) and 1 overall bias assessment. Three evaluations ("low risk", "some concerns of risk" and "high risk") were used for each domain (or overall bias).

Outcome indicators

No other nutritional indicators, such as postoperative weight loss, muscle loss, hemoglobin, serum sodium, and potassium, were included in this study according to the actual retrieved literature.

Kaishideng® WJGS | https://www.wjgnet.com

Literatures screening

Two researchers screened the retrieved literatures, read the abstract, obtained the remaining literatures after preliminary screening according to the inclusion and exclusion criteria, read the full text and further screened the RCTs, and removed the studies with serious bias and low quality after quality evaluation.

Data extraction and transformation

Data, such as interventions, total number of people, grouping, characteristics of study subjects, and outcome indicators, were extracted and entered Excel sheets. A uniform unit was used to represent the data. For example, g/dL was converted to g/L, 1 g/dL = 10 g/L and hour (h) was converted to day (d).

Statistical analysis

Continuous data (serum albumin, serum prealbumin, serum total protein, length of hospital stay, first defecation time after intervention) were expressed using combined mean difference (MD) and 95% CI as effect size, while discrete data (complication rate) were expressed using odd ratio (OR) as effect size. The combined results were presented as a forest plot using random effects model with P < 0.05considered statistically significant. Tau values were calculated using Q test to ensure literature heterogeneity (P < 0.05 indicated heterogeneity). Subgroup analysis and one-by-one exclusion were used to calculate the contribution of each study to the results in case of heterogeneity between the articles. Publication bias was quantified using Egger' test and presented using trim-filled funnel plots.

RESULTS

Literature screening process and results

Literature search and screening (identification, screening involving the three main processes) followed The Preferred Reporting Items for Systematic Reviews and Meta-Analyses recommendation. The flow chart is shown in Figure 1. A total of 693 literatures were initially retrieved, and only 14 literatures were included in the final study after de-duplication and screening (Table 1).

Basic characteristics and patient characteristics of included literatures

Fourteen studies with 2145 adult patients (1138 patients (53.1%) who received early postoperative nutritional support and 1007 patients (46.9%) who received traditional nutritional support or delayed nutritional support) were included in this analysis. Seven of the 14 studies adopted early EN, while the other seven studies adopted early oral feeding (Table 1).

Literature bias and quality assessment

Three of the 14 articles (21.4%)[18-19,23] were retrospective controlled studies and had "some risk of bias" in terms of deviations from established interventions, data measurement bias, while four articles (28.6%)[11,16,18,19] had "some risk of bias" in terms of data measurement. Six articles had "some risk of bias" overall while eight articles had "low risk". All articles had good overall quality. The details of the assessment using Cochrane Risk of Bias V2.0 are shown in Figure 2A and Table 2.

Meta-quantitative analysis results of outcome indicators

Albumin (g/L): Six literatures reported albumin levels after nutritional support intervention in the two groups. The heterogeneity among the literatures was statistically significant ($\chi^2 = 46.55$, $I^2 = 89\%$, $P < 10^{-10}$ 0.01), including 402 patients who received early nutritional support and 385 patients who received traditional nutritional support. A random-effects model showed that serum albumin levels were slightly higher in patients receiving early nutritional support than in patients receiving traditional nutritional support (MD = 3.51, 95% CI: -0.05 to 7.07, Z = 1.93, P = 0.05, Figure 2A).

Prealbumin and total serum protein (g/L): Only two literatures reported prealbumin and serum total protein levels (Table 3).

Length of stay (d): Twelve literatures compared the length of hospital stay between the two groups. The heterogeneity among the literatures was statistically significant (χ^2 = 37.10, l^2 = 70%, P < 0.01) (1011 patients who received early nutritional support and 994 patients who received traditional nutritional support). A random-effects model showed that patients receiving early nutritional support spent significantly less time in the hospital than patients receiving traditional nutritional support (MD = -2.29, 95%CI: -2.89 to -1.69, *Z* = -7.46, *P* < 0.0001, Figure 2B).

Time to first defecation: Sevan literatures compared the first defecation time between the two groups. The heterogeneity among the literatures was statistically significant (Chi^2 =46.80, l^2 =87%, P < 0.01) (750 patients receiving early nutritional support and 733 patients receiving traditional nutritional support). A random-effects model showed that patients receiving early nutritional support took a significantly



Table 1 Basic characteristics, patient characteristics, and outcome indicators of the included literatures

Ref.	Year	Design	Intention-to- treat total	Sample (E/D)	Surgery type	Age (yr)	Nutrition support mode	Outcomes
Sun et al[11]	2017	A prospective, randomized, single-blinded, controlled study	107	53/54	Major abdominal surgery	56 ± 10	Oral feeding	e, f
Pragatheeswarane <i>et al</i> [12]	2014	A randomized controlled study	120	60/60	Elective open bowel surgeries	46.5 ± 17.2	Oral feeding	d, e, f
Dag et al[<mark>13</mark>]	2011	A randomized controlled study	199	99/100	Elective open colorectal cancer surgery	62 (35- 85)	Oral feeding	d, e, f
Fujii et al[<mark>14</mark>]	2014	A controlled study	120	62/58	Elective colorectal resection surgery	67.4 ± 11.7	Oral feeding	a, d, e, f
Liao et al[15]	2020	A randomized controlled study	41	21/20	Esophageal carcinoma surgery	57.2 ± 8.2	Enteral nutrition	d, f
Mi et al[16]	2012	A randomized controlled study	60	30/30	Gastrectomy	57.2 ± 9.5	Oral feeding	a, b, d, f
Mahmoodzadeh <i>et al</i> [17]	2015	A randomized controlled study	109	54/55	Gastrointestinal surgeries	64.2 ± 8.2	Oral feeding	d, f
Wang et al[18]	2005	A retrospective comparative study	454	227/227	Colorectal cancer resection surgery	63.5 ± 11.3	Enteral nutrition	d, e, f
Qiu et al[19]	2020	A retrospective comparative study	26	13/13	Severe acute pancre- atitis treatment	33.4 ± 5.7	Enteral nutrition	a, c, d
Wang et al ^[20]	2015	A randomized controlled study	188	101/87	Esophagectomy	59.5 ± 8.4	Enteral nutrition	a, c, d, e, f
Klappenbach <i>et al</i> [<mark>21</mark>]	2013	A randomized controlled study	295	148/147	Abdominal elective surgery	37.3 ± 18.1	Oral feeding	d, e, f
Li <i>et al</i> [22]	2015	A randomized controlled study	300	150/150	Gastric cancer surgery	59.2 ± 9.7	Enteral nutrition	a, b, d, f
Zou et al[23]	2014	A retrospective comparative study	93	46/47	Severe acute pancre- atitis treatment	46.5 (34.6- 59.3)	Enteral nutrition	a, d, f
Barlow <i>et al</i> [24]	2011	A randomized controlled study	121	64/57	Upper gastrointestinal cancer surgery	64.0 ± 15.0	Eternal feeding	f

a: Albumin (g/L); b: Prealbumin (g/L); c: Total serum protein (g/L); d: Length of stay (d); e: Time to first defecation (h); f: Complications rate; E/D: Early/delayed.

> shorter time to first defecation than patients receiving traditional nutritional support (MD = -1.00, 95%CI: -1.37 to -0.64, Z = -5.42, P < 0.0001, Figure 2C).

> Complication rate: Thirteen literatures compared the incidence of complications between the two groups. There was no statistically significant heterogeneity among the literatures ($\chi^2 = 18.74$, $l^2 = 36\%$, P = 0.09). A fixed effect model showed that the incidence rate of complications was significantly lower in patients receiving early nutritional support than in patients receiving traditional nutritional support (OR = 0.61, 95% CI: 0.50 to 0.76, Z = -4.52, P < 0.0001, Figure 2D).

> Heterogeneity investigation: Twelve literatures were divided into two subgroups based on different methods of early nutritional support to analyze the source of literature heterogeneity. Subgroup analysis showed that there was no significant difference between the two groups (P = 0.55), indicating that early nutritional support method was not the source of literature heterogeneity (Figure 3).

> Influence analysis: The influence analysis on the outcome indicators of postoperative hospital stay was performed by removing the literatures one by one. The results did not find any significant differences, indicating that the overall results were stable and there was no variability in the study results (Figure 4).

> Publication bias analysis: Publication bias in the combined results of postoperative hospital stay outcome indicators was measured using Egger' test (t = -0.78, P = 0.4551). The P value was > 0.05, indicating that there was no publication bias. The funnel plot after trim-filled is shown in Figure 5.



Table 2 Risk of bias and quality assessment based on Cochrane Risk of Bias V2.0

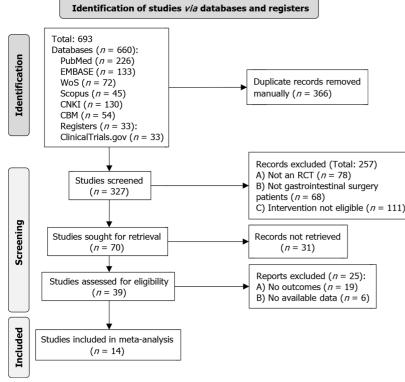
Ref.	Randomization Process	Bias from defined interventions	Data missing bias	Data measurement offset	Optional reporting	Overall bias	Weight (%)
Sun et al[11]	Low	Low	Low	Some concerns	Low	Some concerns	8
Sun et al[11]	Low	Low	Low	Low	Low	Low	8
Pragatheeswarane <i>et al</i> [12]	Low	Low	Low	Low	Low	Low	8
Dag <i>et al</i> [<mark>13</mark>]	Low	Low	Low	Low	Low	Low	8
Fujii et al[<mark>14</mark>]	Low	Low	Low	Low	Low	Low	8
Liao et al[15]	Low	Low	Low	Some concerns	Low	Some concerns	8
Mi et al[16]	Low	Low	Low	Low	Low	Some concerns	8
Mahmoodzadeh et al [<mark>17</mark>]	Low	Some concerns	Low	Some concerns	Low	Some concerns	8
Wang <i>et al</i> [18]	Low	Some concerns	Low	Some concerns	Low	Some concerns	8
Qiu et al[19]	Low	Low	Low	Low	Low	Low	8
Wang et al[20]	Low	Low	Low	Low	Low	Low	8
Klappenbach <i>et al</i> [21]	Low	Low	Low	Low	Low	Low	8
Li <i>et al</i> [22]	Low	Some concerns	Low	Low	Low	Some concerns	8
Zou et al[23]	Low	Low	Low	Low	Low	Low	8
Barlow <i>et al</i> [24]	Low	Some concerns	Low	Some concerns	Low	Some concerns	8
Klappenbach <i>et al</i> [21]	Low	Low	Low	Low	Low	Low	8
Li et al[22]	Low	Low	Low	Low	Low	Low	8
Zou et al[23]	Low	Some concerns	Low	Low	Low	Some concerns	8
Barlow <i>et al</i> [24]	Low	Low	Low	Low	Low	Low	8
Klappenbach <i>et al</i> [21]	Low	Low	Low	Low	Low	Low	8

Table 3 Meta-analysis results of other nutritional indicators						
Outcomes	Literature number	Analysis mode	P value	Effect size	Pooling value	Z, <i>P</i> value
Prealbumin	2	Fixed effect mode	0.22	mean difference	12.4776 (9.1231, 15.8320)	7.29, < 0.0001
Serum total protein	2	Random effect mode	0.0002	mean difference	5.2401 (-5.1833, 15.6635)	0.99, 0.3245

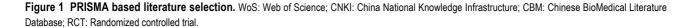
DISCUSSION

Gastrointestinal surgery can lead to many pathophysiological changes in the human body (acute phase reactions), especially after larger operations, causing significant and persistent metabolic alterations characterized by hypercatabolism and declining total somatic cell counts[25]. Yuan *et al*[26] suggested that early EN may mitigate this endocrine and metabolic response. The recovery of intestinal function takes about three days after abdominal surgery due to anesthesia and surgical trauma, and most recovery markers are anal excretions. However, postoperative gastrointestinal paralysis mainly occurs in the stomach and colon. Besides, most small intestines with normal preoperative function recover from peristalsis a few hours after surgery and thus can absorb nutrients for about 12 h, thus providing a theoretical basis for the implementation of EN in the early postoperative period[27].

Baisbidena® WJGS | https://www.wjgnet.com



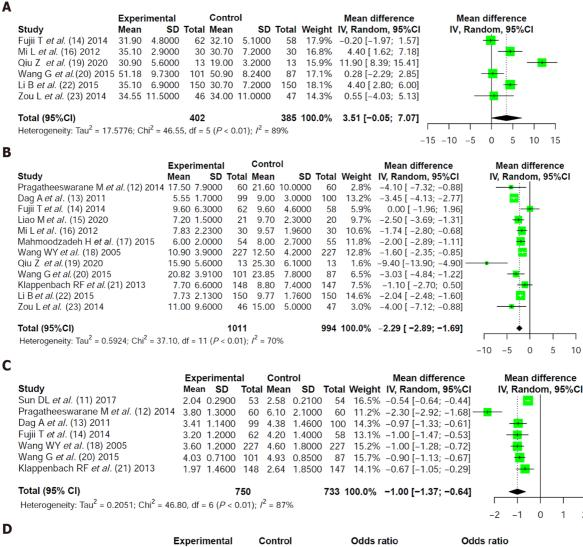
DOI: 10.4240/wjgs.v15.i5.953 Copyright ©The Author(s) 2023.



In this study, serum prealbumin levels were significantly higher in the early nutritional support group than in the traditional nutritional support. However, albumin level and serum total protein levels were not significantly different between the two groups, suggesting that early nutritional support does not significantly improve nutritional status of patients. Also, the combined results showed that early nutritional support shortened the first defecation time and hospital stay, reduced complications (infection), and accelerated postoperative rehabilitation of patients. Postoperative gastrointestinal paralysis only occurs in the stomach and colon. The small intestine can quickly restore peristalsis and absorption function. The intestinal mucosa with intraluminal nutrition is the main way to obtain energy when the body is hungry, fasting, disease process, surgical trauma, and other circumstances. However, the intestinal mucosa cannot obtain the nutritional substrates required for its energy supply from the intestinal lumen. Intestinal mucosal barrier and immune barrier damage may lead to intestinal flora imbalance, intestinal failure, resulting in poor prognosis. Partial nutrient supplementation can promote early recovery of intestinal physiological function after surgery, protect the barrier function of intestinal mucosa, and prevent postoperative infectious complications^[28]. In addition, early EN support ensures the energy supply of immune cells and normal operation of immune cell function while providing nutrients for the intestinal mucosa, thereby promoting the recovery of immune function after surgery and effectively inhibiting the inflammatory response[29]. In this study, early nutritional support was consistent with the nutritional formula adopted for delayed nutritional support. The effect of the two nutritional support regimens on patient nutrition was not significantly different. Besides, no theoretical support has indicated whether early nutritional intervention after surgery can improve the nutritional status of patients. The improvement of the nutritional status of patients is mainly determined by the patient's physical condition and the formulation of nutritional preparations. Nonetheless, the clinical value of early nutritional intervention for a better prognosis should not be ignored.

In this meta-analysis, Boscarino et al[30] concluded that EN can improve intestinal mucosal circulation, facilitate epithelial cells to take energy directly from the intestine and improve microecological environment, prevent translocation of intestinal flora, protect intestinal mucosal barrier, reduce bacterial infection, and promote intestinal peristalsis in postoperative patients compared with PN. However, this meta-analysis did not focus on the type of nutritional support.

Early postoperative nutritional support cannot be as early as possible. Notably, EN may only increase the burden of body metabolism when the respiratory, circulatory, water electrolyte, and acid-base balance of critically ill patients are not stable. In addition, EN may cause diarrhea, abdominal distension, vomiting, and other symptoms when intestinal function has not been resuscitated, thus aggravating the physiological dysfunction. Therefore, special attention should be paid to indications when early postoperative enteral nutritional support is applied. Early nutritional support should be discontinued



	Lybein	nenta				Ouus ratio	Ouus rano
Study	Events	Total	Events	Total	Weight	MH, Fixed, 95%C	I MH, Fixed, 95%CI
Sun DL <i>et al.</i> (11) 2017	8	53	11	54	4.2%	0.69 [0.26; 1.89]	
Pragatheeswarane M et al. (12) 2014	. 4	60	8	60	3.4%	0.46 [0.13; 1.63]	
Dag A <i>et al.</i> (13) 2011	12	99	14	100	5.5%	0.85 [0.37; 1.94]	
Fujii T <i>et al.</i> (14) 2014	8	62	10	58	4.1%	0.71 [0.26; 1.95]	
Liao M <i>et al.</i> (15) 2020	2	21	3	20	1.3%	0.60 [0.09; 4.01]	
Mi L <i>et al.</i> (16) 2012	4	30	5	30	2.0%	0.77 [0.19; 3.20]	
Mahmoodzadeh H et al. (17) 2015	4	54	14	55	5.8%	0.23 [0.07; 0.77]	
Wang WY et al. (18) 2005	44	227	61	227	22.2%	0.65 [0.42; 1.02]	
Wang G <i>et al.</i> (20) 2015	47	101	53	87	13.8%	0.56 [0.31; 1.00]	 _
Klappenbach RF et al. (21) 2013	31	148	29	147	10.4%	1.08 [0.61; 1.90]	
Li B et al. (22) 2015	21	150	26	150	10.1%	0.78 [0.42; 1.45]	
Zou L <i>et al.</i> (23) 2014	6	46	9	47	3.5%	0.63 [0.21; 1.95]	_
Barlow R <i>et al.</i> (24) 2011	19	64	41	57	13.8%	0.16 [0.07; 0.36]	
Total (95%CI)		1115		1092	100.0%	0.61 [0.50; 0.76]	•
Heterogeneity: $Tau^2 = 0.1194$; $Chi^2 = 18$	8.74, df =	12 (P =	= 0.09); /2	= 36%	6	- / -	
		. = 0			-		0.1 0.5 1 2

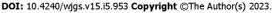


Figure 2 Effect of early nutrition support and delayed nutrition support on postoperative albumin level, postoperative hospital stay, postoperative time to first defecation, and postoperative complication rate. A: Effect of early nutrition support and delayed nutrition support on postoperative hospital stay; C: Effect of early nutrition support and delayed nutrition support and delayed nutrition support on postoperative time to first defecation; D: Effect of early nutrition support and delayed nutrition support and delayed nutrition support and delayed nutrition support on postoperative complication rate. IV: Inverse variance; SD: Standard difference.

and changed to PN once a patient develops intolerance[31].

Furthermore, although heterogeneity was significant among literatures, heterogeneity was not detected within subgroups after subgroup analysis according to factors (nutritional support route) that can cause heterogeneity among literatures, suggesting that the source of heterogeneity was independent of nutritional support route. Therefore, the heterogeneity could have been caused by sample characteristics of subjects in different studies.



2

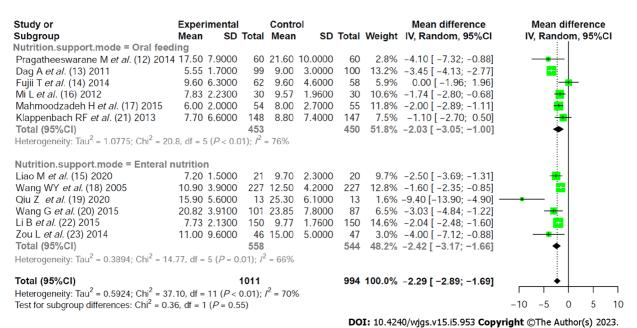
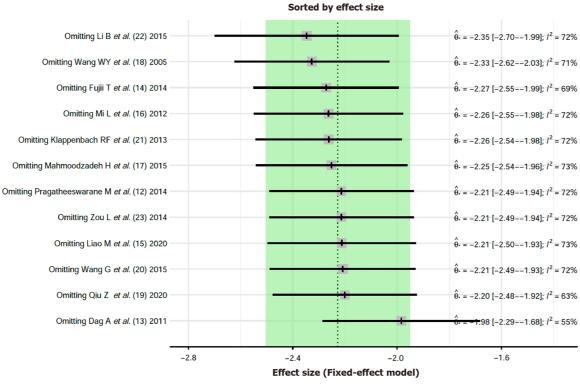


Figure 3 Subgroup analysis. IV: Inverse variance; SD: Standard difference.



DOI: 10.4240/wjgs.v15.i5.953 Copyright ©The Author(s) 2023.

Figure 4 Influence analysis.

Although seven literatures had "some concerns of risk", the overall quality of the literatures was good, the results were stable, and there was no publication bias. However, only six literatures reported albumin of nutritional indicators, while only two literatures reported preprotein and total protein indicators, indicating that the effect of early nutritional support on the improvement of nutritional status should be further studied. Furthermore, very few reports had analyzed the key nutritional indicators, such as potassium, sodium, hemoglobin, and weight loss in such RCT studies, and thus a meta-analysis synthesis could not be performed. Therefore, more studies of better quality are needed for in-depth analysis of different indicators from different perspectives.

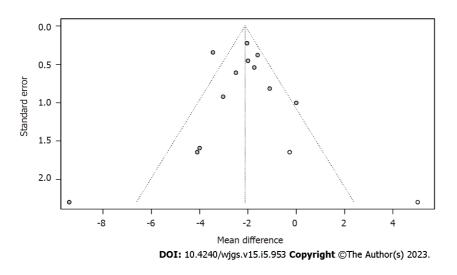


Figure 5 Trim-filled funnel plots.

CONCLUSION

Although this study showed that early EN support can shorten the postoperative defecation time, overall hospital stay, reduce the incidence of complications, and accelerate the rehabilitation process in patients undergoing gastrointestinal surgery, the improvement of nutritional status was not significant. Also, this study included a few articles and thus lacked an in-depth analysis for some important nutritional indicators. Therefore, more clinical multicenter, large-sample, high-quality studies are needed to further evaluate the effect of early EN support on patient's nutritional status.

ARTICLE HIGHLIGHTS

Research background

Gastrointestinal tract surgery is a complex process, with a wide range of operations and large trauma. It is easy to have various infectious complications in postoperative recovery, which affects the efficacy of surgical treatment.

Research motivation

Early postoperative nutritional support can provide necessary nutrition, restore intestinal barrier, and reduce complications.

Research objectives

This study aimed to assess whether early postoperative nutritional support can improve the nutritional status of patients based on literature search and meta-analysis.

Research methods

This study used literature retrieval and meta-analysis to conduct quantitative analysis.

Research results

It was found that early enteral nutrition (EN) support could shorten the defecation time after gastrointestinal surgery, the overall hospital stay, reduce the incidence of complications, and speed up the rehabilitation process.

Research conclusions

Early enteral nutritional support can slightly shorten the defecation time and overall hospital stay, reduce complication incidence, and accelerate the rehabilitation process of patients undergoing gastrointestinal surgery.

Research perspectives

More clinical multicenter, large-sample, high-quality studies are needed to further evaluate the effect of early EN support on patient's nutritional status.



FOOTNOTES

Author contributions: He LB and Liu MY contributed equally to this study; He LB designed this study; He LB and He Y analyzed the data; Guo AL wrote manuscript; and all authors read and approved the final manuscript.

Conflict-of-interest statement: No conflict of interest.

PRISMA 2009 Checklist statement: The authors have read the PRISMA 2009 Checklist, and the manuscript was prepared and revised according to the PRISMA 2009 Checklist.

Open-Access: This article is an open-access article that was selected by an in-house editor and fully peer-reviewed by external reviewers. It is distributed in accordance with the Creative Commons Attribution NonCommercial (CC BY-NC 4.0) license, which permits others to distribute, remix, adapt, build upon this work non-commercially, and license their derivative works on different terms, provided the original work is properly cited and the use is noncommercial. See: https://creativecommons.org/Licenses/by-nc/4.0/

Country/Territory of origin: China

ORCID number: Ming-Yuan Liu 0000-0002-9418-8176; Yue He 0000-0001-8224-2684; Ai-Lin Guo 0000-0001-8735-604X.

S-Editor: Wang JL L-Editor: A P-Editor: Wu RR

REFERENCES

- Wobith M, Weimann A. Oral Nutritional Supplements and Enteral Nutrition in Patients with Gastrointestinal Surgery. Nutrients 2021; 13 [PMID: 34444812 DOI: 10.3390/nu13082655]
- Vining CC, Skowron KB, Hogg ME. Robotic gastrointestinal surgery: learning curve, educational programs and outcomes. Updates Surg 2021; 73: 799-814 [PMID: 33484423 DOI: 10.1007/s13304-021-00973-0]
- He FJ, Wang MJ, Yang K, Chen XL, Jin T, Zhu LL, Zhuang W. Effects of Preoperative Oral Nutritional Supplements on 3 Improving Postoperative Early Enteral Feeding Intolerance and Short-Term Prognosis for Gastric Cancer: A Prospective, Single-Center, Single-Blind, Randomized Controlled Trial. Nutrients 2022; 14 [PMID: 35406085 DOI: 10.3390/nu14071472]
- Ogbadua AO, Agida TE, Akaba GO, Akitoye OA, Ekele BA. Early Versus Delayed Oral Feeding after Uncomplicated 4 Cesarean Section under Spinal Anesthesia: A Randomized Controlled Trial. Niger J Surg 2018; 24: 6-11 [PMID: 29643726 DOI: 10.4103/njs.NJS 26 17]
- Allen K, Hoffman L. Enteral Nutrition in the Mechanically Ventilated Patient. Nutr Clin Pract 2019; 34: 540-557 [PMID: 5 30741491 DOI: 10.1002/ncp.10242]
- 6 Tian F, Heighes PT, Allingstrup MJ, Doig GS. Early Enteral Nutrition Provided Within 24 Hours of ICU Admission: A Meta-Analysis of Randomized Controlled Trials. Crit Care Med 2018; 46: 1049-1056 [PMID: 29629984 DOI: 10.1097/CCM.00000000003152
- Li B, Liu HY, Guo SH, Sun P, Gong FM, Jia BQ. Impact of early enteral and parenteral nutrition on prealbumin and highsensitivity C-reactive protein after gastric surgery. Genet Mol Res 2015; 14: 7130-7135 [PMID: 26125923 DOI: 10.4238/2015.June.29.6]
- Jordan EA, Moore SC. Enteral nutrition in critically ill adults: Literature review of protocols. Nurs Crit Care 2020; 25: 8 24-30 [PMID: 31602712 DOI: 10.1111/nicc.12475]
- Das BC, Haque M, Uddin MS, Nur-E-Elahi M, Khan ZR. Effect of early and delay starting of enteral feeding in postpancreaticoduodenectomy patients. Ann Hepatobiliary Pancreat Surg 2019; 23: 56-60 [PMID: 30863808 DOI: 10.14701/ahbps.2019.23.1.56
- Minozzi S, Dwan K, Borrelli F, Filippini G. Reliability of the revised Cochrane risk-of-bias tool for randomised trials 10 (RoB2) improved with the use of implementation instruction. J Clin Epidemiol 2022; 141: 99-105 [PMID: 34537386 DOI: 10.1016/j.jclinepi.2021.09.021]
- Sun DL, Li WM, Li SM, Cen YY, Xu QW, Li YJ, Sun YB, Qi YX, Lin YY, Yang T, Lu QP, Xu PY. Comparison of 11 multi-modal early oral nutrition for the tolerance of oral nutrition with conventional care after major abdominal surgery: a prospective, randomized, single-blind trial. Nutr J 2017; 16: 11 [PMID: 28183318 DOI: 10.1186/s12937-017-0228-7]
- Pragatheeswarane M, Muthukumarassamy R, Kadambari D, Kate V. Early oral feeding vs. traditional feeding in patients 12 undergoing elective open bowel surgery-a randomized controlled trial. J Gastrointest Surg 2014; 18: 1017-1023 [PMID: 24627256 DOI: 10.1007/s11605-014-2489-1]
- Dag A, Colak T, Turkmenoglu O, Gundogdu R, Aydin S. A randomized controlled trial evaluating early versus traditional 13 oral feeding after colorectal surgery. Clinics (Sao Paulo) 2011; 66: 2001-2005 [PMID: 22189721 DOI: 10.1590/s1807-59322011001200001]
- Fujii T, Morita H, Sutoh T, Yajima R, Yamaguchi S, Tsutsumi S, Asao T, Kuwano H. Benefit of oral feeding as early as 14 one day after elective surgery for colorectal cancer: oral feeding on first versus second postoperative day. Int Surg 2014; 99: 211-215 [PMID: 24833141 DOI: 10.9738/INTSURG-D-13-00146.1]
- Liao M, Xia Z, Huang P, Shi Q, Li H, He R, Bao M, Qiao K. Early enteral feeding on esophageal cancer patients after 15 esophageal resection and reconstruction. Ann Palliat Med 2020; 9: 816-823 [PMID: 32312065 DOI:



10.21037/apm.2020.04.13]

- 16 Mi L, Zhong B, Zhang DL, Zhou YB, Wang DS. [Effect of early oral enteral nutrition on clinical outcomes after gastric cancer surgery]. Zhonghua Waike Weichang Zazhi 2012; 15: 464-467 [DOI: 10.3760/cma.j.issn.1671-0274.2012.05.016]
- Mahmoodzadeh H, Shoar S, Sirati F, Khorgami Z. Early initiation of oral feeding following upper gastrointestinal tumor 17 surgery: a randomized controlled trial. Surg Today 2015; 45: 203-208 [PMID: 24875466 DOI: 10.1007/s00595-014-0937-x]
- 18 Wang WY, Chen CW, Wang TJ, Lin KL, Liu CY. Outcomes of early enteral feeding in patients after curative colorectal cancer surgery: A retrospective comparative study. Eur J Oncol Nurs 2021; 54: 101970 [PMID: 34496304 DOI: 10.1016/j.ejon.2021.101970]
- Qiu Z, Cheng F, Jiang H, Li L, Zheng C, Du Z, Wang Z. Efficacy of Microecopharmaceutics Combined with Early 19 Enteral Nutrition Support in the Treatment of Severe Acute Pancreatitis. J Coll Physicians Surg Pak 2020; 30: 96-98 [PMID: 31931943 DOI: 10.29271/jcpsp.2020.01.96]
- Wang G, Chen H, Liu J, Ma Y, Jia H. A comparison of postoperative early enteral nutrition with delayed enteral nutrition 20 in patients with esophageal cancer. Nutrients 2015; 7: 4308-4317 [PMID: 26043031 DOI: 10.3390/nu7064308]
- 21 Klappenbach RF, Yazyi FJ, Alonso Quintas F, Horna ME, Alvarez Rodríguez J, Oría A. Early oral feeding versus traditional postoperative care after abdominal emergency surgery: a randomized controlled trial. World J Surg 2013; 37: 2293-2299 [PMID: 23807124 DOI: 10.1007/s00268-013-2143-1]
- Li B, Liu HY, Guo SH, Sun P, Gong FM, Jia BQ. Impact of early postoperative enteral nutrition on clinical outcomes in 22 patients with gastric cancer. Genet Mol Res 2015; 14: 7136-7141 [PMID: 26125924 DOI: 10.4238/2015.June.29.7]
- Zou L, Ke L, Li W, Tong Z, Wu C, Chen Y, Li G, Li N, Li J. Enteral nutrition within 72 h after onset of acute pancreatitis 23 vs delayed initiation. Eur J Clin Nutr 2014; 68: 1288-1293 [PMID: 25117988 DOI: 10.1038/ejcn.2014.164]
- Barlow R, Price P, Reid TD, Hunt S, Clark GW, Havard TJ, Puntis MC, Lewis WG. Prospective multicentre randomised 24 controlled trial of early enteral nutrition for patients undergoing major upper gastrointestinal surgical resection. Clin Nutr 2011; 30: 560-566 [PMID: 21601319 DOI: 10.1016/j.clnu.2011.02.006]
- 25 Patel JJ, Rice T, Heyland DK. Safety and Outcomes of Early Enteral Nutrition in Circulatory Shock. JPEN J Parenter Enteral Nutr 2020; 44: 779-784 [PMID: 32052460 DOI: 10.1002/jpen.1793]
- Yuan F, Yang F, Zhang W, Jia Y, Ma Y, Qu Y, Wang X, Huo K, Wang C, Yuan X, Song C, Zhang B, Jiang W; OPENS 26 study group. Optimizing early enteral nutrition in severe stroke (OPENS): protocol for a multicentre randomized controlled trial. BMC Neurol 2019; 19: 24 [PMID: 30755171 DOI: 10.1186/s12883-019-1253-2]
- Srinivasan V, Hasbani NR, Mehta NM, Irving SY, Kandil SB, Allen HC, Typpo KV, Cvijanovich NZ, Faustino EVS, 27 Wypij D, Agus MSD, Nadkarni VM; Heart and Lung Failure-Pediatric Insulin Titration (HALF-PINT) Study Investigators. Early Enteral Nutrition Is Associated With Improved Clinical Outcomes in Critically Ill Children: A Secondary Analysis of Nutrition Support in the Heart and Lung Failure-Pediatric Insulin Titration Trial. Pediatr Crit Care Med 2020; 21: 213-221 [PMID: 31577692 DOI: 10.1097/PCC.00000000002135]
- Gao X, Liu Y, Zhang L, Zhou D, Tian F, Gao T, Tian H, Hu H, Gong F, Guo D, Zhou J, Gu Y, Lian B, Xue Z, Jia Z, Chen 28 Z, Wang Y, Jin G, Wang K, Zhou Y, Chi Q, Yang H, Li M, Yu J, Qin H, Tang Y, Wu X, Li G, Li N, Li J, Pichard C, Wang X. Effect of Early vs Late Supplemental Parenteral Nutrition in Patients Undergoing Abdominal Surgery: A Randomized Clinical Trial. JAMA Surg 2022; 157: 384-393 [PMID: 35293973 DOI: 10.1001/jamasurg.2022.0269]
- Sun HB, Li Y, Liu XB, Wang ZF, Zhang RX, Lerut T, Zheng Y, Liu SL, Chen XK. Impact of an Early Oral Feeding Protocol on Inflammatory Cytokine Changes After Esophagectomy. Ann Thorac Surg 2019; 107: 912-920 [PMID: 30403976 DOI: 10.1016/j.athoracsur.2018.09.048]
- Boscarino G, Conti MG, Di Chiara M, Bianchi M, Onestà E, Faccioli F, Deli G, Repole P, Oliva S, Cresi F, Terrin G. 30 Early Enteral Feeding Improves Tolerance of Parenteral Nutrition in Preterm Newborns. Nutrients 2021; 13 [PMID: 34836137 DOI: 10.3390/nu13113886]
- Sun YB, Li YL, Li WM, Sun DL, Li SM, Xu QW, Li YJ, Lin YY, Cen YY, Xu PY. Effect of appetite-conditioned reflex 31 stimulation on early enteral nutrition tolerance after surgery. Acta Gastroenterol Belg 2020; 83: 527-531 [PMID: 33321007]





Published by Baishideng Publishing Group Inc 7041 Koll Center Parkway, Suite 160, Pleasanton, CA 94566, USA Telephone: +1-925-3991568 E-mail: bpgoffice@wjgnet.com Help Desk: https://www.f6publishing.com/helpdesk https://www.wjgnet.com

